Prepared For:

≈Regional Water Authority

South Central Connecticut Regional Water Authority

2007 BENTHIC BIOLOGICAL ASSESSMENT OF THE LOWER MILL RIVER, HAMDEN/NEW HAVEN, CT





MARCH 2008





TABLE OF CONTENTS

INTRODUCTION	1
METHODS	1
RESULTS	4
Habitat Characterization	4
Macroinvertebrates	9
2007 Lower Mill River Chironomid Taxonomic Study	
DISCUSSION	
LITERATURE CITED	
APPENDIX A	
2005-2007 Benthic Macroinvertebrate Data	

LIST OF TABLES

Table 1 Lower Mill River habitat characterization. Data are for the June and August sampli	ing
events in 2007	7
Table 2. Water quality ranges and flows at the sampling locations in 2007. Pre-operation da	ata
s also presented as a range of values over all pre-operation years	8
Table 3. Tabular results of the Modified Hilsenhoff Biotic Index values for 2000-2007 at ea	ich
station and the corresponding flows.	30
able 4. Modified HBI values with suggested water quality designation and degree of orga	nic
oollution. Table taken from Mandeville 2002	30
Fable 5. Tabular results of the 2006 and 2007 Chironomid analysis	32

LIST OF FIGURES

 Figure 1.
 Locations of the five established sampling stations along the Lower Mill River in

 Hamden (stations 1-4) and New Haven (station 5).
 Station 5 was eliminated as an active

 biological sampling station in 2006.
 3

 Figure 2.
 Mill River flows in 2007 measured at the Lake Whitney spillway.
 12

 Figure 3.
 2005, 2006 and 2007 benthic macroinvertebrate abundance over space and time in

 the Mill River, downstream of Lake Whitney.
 13

 Figure 4.
 Total number of invertebrates over space and time in the Mill River, downstream of

 Lake Whitney for all years.
 14

 Figure 5.
 2005, 2006 and 2007 benthic macroinvertebrate taxa abundance over space and time

 in the Mill River, downstream of Lake Whitney.
 15

 Figure 6.
 Pooled invertebrate abundance data for 2005, 2006 and 2007 in the Mill River,

 downstream of Lake Whitney.
 15

 Figure 6.
 Pooled invertebrate abundance data for 2005, 2006 and 2007 in the Mill River,

 downstream of Lake Whitney.
 15

 Figure 7.
 The 15 most abundant invertebrate taxa are graphed, after which

 the next 10 most abundant are grouped and the remaining individuals are grouped (30 taxa).
 16

 Figure 7.
 Feeding group presence at Station 1 in 2005, 2006 and 2007.
 17
 </

Figure 8. Feeding group presence at Station 2 in 2005, 2006 and 2007	18
Figure 9. Feeding group presence at Station 3 in 2005, 2006 and 2007	19
Figure 10. Feeding group presence at Station 4 in 2005, 2006 and 2007	20
Figure 11. A graph of HBI values vs. average flow for 10 weeks prior to macroinve	ertebrate
sampling for 2000-2007 at station 1	21
Figure 12. A graph of HBI values vs. average flow for 10 weeks prior to macroinve	ertebrate
sampling for 2000-2007 at station 2	22
Figure 13. A graph of HBI values vs. average flow for 10 weeks prior to macroinve	ertebrate
sampling for 2000-2007 at station 3	
Figure 14. A graph of HBI values vs. average flow for 10 weeks prior to macroinve	ertebrate
sampling for 2000-2007 at station 4	24
Figure 15. A graph of HBI values vs. average flow for 10 weeks prior to macroinve	ertebrate
sampling for 2000-2005 at station 5	25
Figure 16. A graph of flow vs. total number of individuals for 2000-2007 invertebrate da	ta. Pre-
operation data is blue and post-operation data is yellow	
Figure 17. A graph of flow vs. number of taxa for 2000-2007 invertebrate data. Pre-o	peration
data is blue and post-operation data is yellow.	27
Figure 18. A graph of flow vs. diversity for 2000-2007 invertebrate data. Pre-operation	ו data is
blue and post-operation data is yellow	
Figure 19. A graph of flow vs. evenness for 2000-2007 invertebrate data. Pre-operation	ו data is
blue and post-operation data is yellow	29



INTRODUCTION

The purpose of this study is to provide aquatic resource management information concerning resumption of water withdrawals from Lake Whitney and possible alterations to stream flows in the downstream Mill River.. The study provides quantitative and qualitative information about general habitat characteristics and benthic macroinvertebrate community structure at five locations along the lower Mill River in Hamden and New Haven, CT. In 2006, station 5 was dropped from the study due to tidal influences at this downstream station. This study summarizes survey results from 2007. In April 2005 the new water treatment facility which draws water from Lake Whitney went online, and this study represents the third year of postoperational data collection. The water treatment facility was operating mostly in a testing mode in 2005, and withdrawals were generally near the low end of the expected range, averaging 16 percent of the maximum allowed withdrawal. 2006 operations consisted of higher but still very moderate withdrawal rates, averaging 31% of the maximum allowed withdrawal. The most significant flow alteration in 2006 occurred as a result of lowering the water level of Lake Whitney for a water supply construction project. This resulted in downstream flows exceeding natural inflow during the drawdown period, followed by a period of minimum downstream releases after the project while the reservoir refilled. 2007 operations consisted of lower withdrawal rates, averaging only 28% of the maximum allowed withdrawal. In 2007 Lake Whitney was drawn down for dam inspection and maintenance on two occasions (June and October), for a total of 12 days. It is intended that a review of all data collected in 2005, 2006 and 2007, as well as future operational years will be conducted to evaluate any potential impacts to Mill River from the water withdrawal in Lake Whitney. Ultimately, post-operation data will be compared to pre-operation data collected in 1998 and 2000 to 2004. This investigation facilitates that analysis, but focuses on extending the post-operational database.

METHODS

General methods were consistent with previous years, beginning in 2000. Samples were collected on June 15 and August 17, 2007, at the peak of the tidal outflow (low tide). Sampling locations (Figure 1) were the same as previous years, except in 2006 station 5 was eliminated from the monitoring program due to the tidal influences and to focus on more detailed chironomid analysis at more relevant upstream stations. Sampling stations were longitudinal stretches, ranging from 85 to 300 ft in length (~25-90 m). Each sampling station was characterized for general habitat and instream water quality at representative sites. A single sample per site was used to determine water quality features on the day of sampling. Flow values were daily means from SCCRWA flow records from the Whitney Dam.

Aquatic habitat was evaluated in a qualitative to semi-quantitative way. This was a modified version of the USEPA Rapid Bioassessment Protocol (Physical Characterization / Water Quality

Assessment) (Barbour et al. 1999). Aquatic habitat characterization included features such as surrounding land use, canopy cover, flow, and substrate composition for each sampling station. Water quality was assessed in a quantitative way with in situ determinations of water temperature, dissolved oxygen content, conductivity, turbidity, and pH at each sampling station.

Timed (two minutes) D-frame dip-net sampling was used to collect macroinvertebrates. This method is commonly used as a multi-habitat rapid bioassessment technique (Barbour et al. 1999). Riffle habitats were sampled at stations where riffle habitat is available, although at higher flows some of these areas could be characterized as run habitats. Macroinvertebrates were captured in the net by dislodging the substrate up to 1 ft (0.3 m) upstream of the dip-net. Two subsamples per sampling station were collected. Each subsample consisted of a two-minute collection, itself comprised of four 30-second collection efforts at four nearby locations within the site. Subsamples were preserved in 70% ethanol for laboratory analysis. Macroinvertebrates were sorted, identified to the lowest practical taxonomic level, and counted. Samples were collected during the period of low tide on both sampling dates.

After a 2005 test run with a subset of the total sample collection, Chironomidae samples were identified in 2006 and 2007 to the lowest practical taxonomic division, typically the genus or species level, to further facilitate water quality analysis. Although the main focus of this monitoring program is on the impacts of changing flows, flow can affect water quality, and pollution tolerance of individual species varies within the Chironomidae family.

The two macroinvertebrate subsamples were analyzed separately, but combined into a single sample per station for data analysis. Variability among subsamples was evident, as is expected for such samples, but was not striking. Numerical analysis included relative abundance and dominance patterns on taxonomic and feeding group bases, species richness and diversity. Species richness was expressed as number of taxa (S). Species diversity quantifies the degree of dominance (or lack thereof) of taxa within a community; it measures the distribution of individuals among taxa present. When one or a few taxa dominate a community, diversity is low. The Hilsenhoff Biotic Index (HBI), based on a quality value of 0-10 assigned to each taxon multiplied by the abundance of each corresponding taxon and divided by the total number of individuals was calculated for each station. Modified HBI calculations were completed for all data collected from 2000-2007. The index was modified to include non-arthropod species (Mandeville 2002).

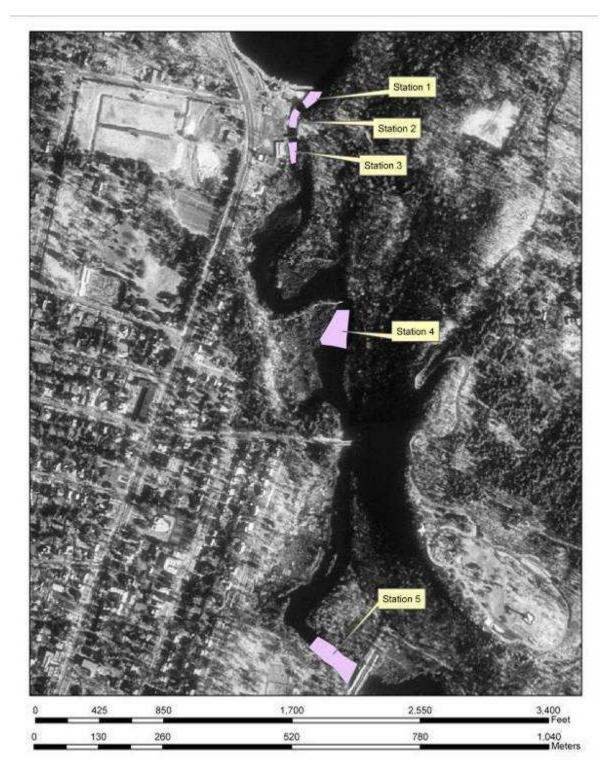


Figure 1. Locations of the five established sampling stations along the Lower Mill River in Hamden (stations 1-4) and New Haven (station 5). Station 5 was eliminated as an active biological sampling station in 2006.

RESULTS

Habitat Characterization

Predominant land use (forest and residential) and sources of pollution (storm pipes discharging at several locations between stations 2 and 4) were the same in 2007 as in all previous surveys (Table 1). Sources of pollution to the lower Mill River include a number of combined sewer overflows (CSOs), the closest to the study area being located at East Rock Road between Stations 4 and 5. CSOs can have strong but intermittent water quality impacts in the tidal areas of the river. Canopy cover reached its maximum at station 3 and its minimum at station 1. Major shore or bank erosion was not observed.

Flow is estimated by the SCCRWA using automated lake level measurements at the Lake Whitney spillway. Flows on the day of the survey are not necessarily an indication of antecedent conditions, however, and SCCRWA flow records were consulted to categorize the hydrological conditions for two and a half months before each sampling. Based on factors such as tidal influence and watershed hydrologic characteristics, a wide range of flow conditions might be anticipated at any given time within the study area. Tidal influences are apparent at stations 3 and 4 as water level fluctuations. Variation in flow from Lake Whitney is the more dominant current influence at stations 1 and 2. Under low flow conditions, salinity influences at station 4 are measurable (CH2MHILL 2008). However, while water level changes with tide are evident at station 3, saltwater does not intrude this far upstream. In 2007 the average daily spring flow in the 10-week period preceding the June 15 sampling (143 mgd) was larger than the average daily summer flow preceding the August 17 sampling (38 mgd) (Table 2), as expected. Flows in the spring of 2007 were higher than any previously observed average daily 10 week flow preceding sampling since the inception of the study program. April of 2007 was the 2nd wettest April in the 96 year period of record of rainfall measurements at Lake Whitney. In contrast, flows in the summer of 2007 were the 2nd lowest observed since study inception. Total rainfall for the period of June – September was below average for 2007, and late summer was characterized by an extended period of little rainfall.

The abundance and distribution of aquatic vegetation was similar to pre-operational years. The amount of filamentous algae and rooted aquatic plants varied among sampling locations in 2007 and is likely a function of varied flow. In 2007, the abundance of aquatic macrophytes as percent cover at each station was similar at all stations. Station 4 was influenced by tidal activity involving saltwater intrusion as described in the water quality monitoring report for 2007 (CHSMHILL 2008).

Average stream depth and width were similar to previous years. Stream width and depth were both on the lower end of the observed range for stream width and depth due to lower flows at the time of sampling. Tide influenced stream depth at Station 4. However, as sampling at



station 4 was conducted under low tide conditions, observed fluctuations were minor in comparison with possible changes over the tidal cycle.

Inorganic substrates were generally coarser at the upstream sites (Stations 1 and 2) and progressively decreased in mean particle size in the downstream direction (Table 1). Finegrained substrate such as silt was observed only at the most downstream station (i.e., Station 4). Data from previous years suggest particle transport is occurring during large storm events, but the amount of transport has not been examined.

Detritus (e.g., logs, wood, leaf litter) was present at relatively low levels, indicating periodic flushing as would be expected in this large watershed. Most stations had similar percentages of detritus. Station 4 had the greatest amount of detritus, but the relative amount was minimal in comparison with inorganic substrates. However, general amounts of detritus, both fine and coarse, appeared to be sufficient to support abundant populations of macroinvertebrates at all stations.

Vegetation levels in 2007 were similar to those in previous survey years. Our experiences from previous years is that species tolerant of high flow such as attached moss and filamentous green algae (Chlorophyta: Chlorophyceae) comprised the majority of the vegetation at the upstream stations (1 and 2), but presence of rooted macrophytes (mostly narrow-leaved pondweeds) was noted in the upstream area during some samplings. Filamentous algal abundance at stations 1 and 2 increased between June and August samplings, perhaps in response to decreasing flows. During previous years, filamentous algae abundance typically decreased between June and August. Stations 1 and 2 experienced an overall decrease in macrophyte abundance between June and August related to a narrow river channel under decreased flows.

Waterlilies (*Nymphaea* sp., a freshwater species that prefers slow-flowing to lentic waters) were observed at the downstream stations. All the taxa of vascular plants encountered in the lower Mill River in 2007 were common taxa, tolerant of conditions such as low light, high nutrients, and salinity gradients (Crow and Hellquist 1980). Total plant coverage at the sites was within the typical ranges observed for temperate lotic systems (Allan 1995).

In general, habitat structure was suitable for macroinvertebrates at all stations in 2007. Substrate structural complexity (i.e., spatial heterogeneity) provides a diverse habitat for invertebrates, creating "niches" dominated by different food resources and hence varied invertebrate species, and/or providing crevices that protect invertebrates from predation or complete dislodgement by strong currents (Hixon & Menge 1991; Allan 1995). Macrophytes also contribute to increased spatial heterogeneity by providing a substrate rich in food resources (epiphytic algae and detritus covering the plants) (Diehl & Kornijów 1998). Physical substrate (cobble and gravel substrate) and/or macrophyte cover was sufficient to potentially support a

rich and diverse macroinvertebrate community at all stations, although the quality of that habitat was not as high at station 4 as at stations 1-3.

Selected water quality parameters were assessed in 2007 during both sampling events (Table 2). Assessed water quality in 2007 was slightly different than previous years for some parameters. The pH of most samples was slightly basic to basic (Table 2). Stations 1 and 3 had August pH values slightly higher than any value measured previously. pH values in 2007 increased between June and August at all stations, but remained within the life compatible 4.5 – 9.5 range for most aquatic biota (Wetzel 2001b). Dissolved oxygen levels were above the Connecticut Water Quality Standard of 5 mg/L at all stations in June and August except for station 4 in August. In August, station 4 dissolved oxygen levels at the surface and bottom were 5.0 and 3.5 mg/L respectively. Dissolved oxygen levels of 5.0 mg/L are considered adequate to support aquatic life but values dropping below 5.0 mg/L begin to stress aquatic life. A more comprehensive study of dissolved oxygen levels at station 4 indicates that the seasonal average at station 4 is under 5.0 mg/L (CH2MHILL 2008).

In August 2007, the salinity levels at Station 4 were higher than salinity levels in June; however, they were lower than measured salinities from 2005 or 2006. Water temperature in 2007 was within the range from previous years. Water temperature in August was higher than in June, which is typical.

Specific conductivity was comparable between stations during June, but was considerably higher at station 4 during August. Saltwater influence from the recent tide was undoubtedly responsible and was likely due to saltwater intrusion under lower flows. There is evidence of saltwater intrusion at lower flows, extending upstream of Station 4 (CH2MHill 2001).

Turbidity varied among stations and dates to some degree, but was generally low to moderate at the time of sampling. Very high turbidity is known from the Mill River system upstream of Lake Whitney, but the lake acts as a detention basin and minimizes downstream transport of particles much of the time.



Table 1. - Lower Mill River habitat characterization. Data are for the June and August sampling events in 2007.

	S	tn 1	S	Stn 2	(Stn 3	5	Stn 4		Stn 5
Parameters	Jun 1	Aug 17	Jun 1	Aug 17	Jun 1	Aug 17	Jun 1	Aug 17	Jun 1	Aug 17
Length of Segment	85 ft	(26 m)	150 1	ft (46 m)	300	ft (91 m)	300	ft (91 m)	300	ft (91 m)
Watershed/Bank Features										
predominant surrounding land	forest/r	esidential	forest/i	residential	forest	residential	forest/	residential	forest	residential
use										
canopy cover	0	pen		e shade 40%)		1. Shade 0-80%)		e shade 40%)		e shade <40%)
dominant riparian vegetation	sh	rubs	-	nrubs	,	trees	-	s/shrubs		trees
bank stability (1)		able		table		stable		table		stable
other notable features		r dam		ar dam		stream of		influence		influence
	1100	dam				dam	liadi		udu	
In-stream Features										
general habitat type (%)										
riffle	100	100	90	90	80	100	-	-	-	-
run	-	-	10	10	20	-	75	40	-	-
pool	-	-	-		-	-	25	60	-	-
estimated stream width (ft):	80	40	70	20	110	65	130	90	-	-
estimated stream depth (ft):										
riffle	1.4	0.5	1.4	0.8	0.6	0.3	-	-	-	-
run	-	-	1.0	1.0	0.8	-	3.0	3.0	-	-
pool	-	-	-	-	-	-	3.5	3.0	-	-
inorganic substrate										
<u>composition⁽²⁾</u>										
bedrock	-	-	-	-	-	-	-	-	-	-
boulder (>256 mm)	10	10	10	10	0	5	5	5	-	-
cobble (64-256 mm)	80	75	70	60	30	20	10	10	-	-
gravel (2-64 mm)	10	15	20	25	55	55	30	30	-	-
sand (0.06-2 mm)	-	-	-	5	15	25	40	30	-	-
silt (0.004-0.006 mm)	-	-	-	-	-	-	15	25	-	-
clay (<0.004 mm)	-	-	-	-	-	-	-	-	-	-
organic substrate composition ⁽²⁾										
detritus ⁽³⁾	0	5	5	10	10	15	10	20	-	-
aquatic macrophytes (total)	50	50	75	55	40	40	40	50	-	-
filamentous algae	100	100	40	60	75	80	20	20	-	-
water lilies (Nymphaea, Nuphar)	-	-	-	-	-	5	25	40	-	-
pondweeds (<i>Potamogeton spp</i>) (4)	-	-	60	40	15	15	30	35	-	-
moss	-	-				-		-		
waterweed (Elodea canadensis)	-	-			10	-	25	5	-	-
tidal influence	No	No	No	No	No	No	Yes	Yes	-	-

(1) stable = minimal evidence of erosion or bank failure

(2) percent coverage

(3) logs, wood, coarse particulate organic matter

(4) narrow-leaved species.

Table 2. Water quality ranges and flows at the sampling locations in 2007. Pre-operation data is also presented as a range of values over all pre-operation years.

			Stat	ion 1			
Parameter	Pre-operat	tion Range	Jun 1	5 2007	Aug 1	7 2007	
	Jun	Aug					
water temperature (°C)	17.9-23.2	19.8-26.7	19	9.6	24	4.3	
dissolved oxygen (mg/L)	8.3-9.7	5.7-9.4	9	.8	7	.9	
dissolved oxygen (% saturation)	99-112	71-108	10	7.4	94	1.0	
specific conductivity (µS/cm)	189-282	194-270	20	02	2	26	
turbidity (NTU)	1.0-3.2	1.6-5.6	2	.1	2	.6	
pH (SU)	7.2-8.5	6.8-8.4	7	.1	8	.7	
Flow (mgd) (Average over prior 10 weeks)	88-140	42-97	14	43	3	8	
			Stat	ion 2			
	Pre-operat	tion Range	Jun 1	5 2007	Aug 1	7 2007	
	Jun	Aug					
water temperature (°C)	17.7-23.2	19.7-26.4	19	9.6	24	1.4	
dissolved oxygen (mg/L)	8.0-10.4	7.3-9.0	9	.4	6	.7	
dissolved oxygen (% saturation)	94-120	86-111	10	3.2	80).3	
specific conductivity (µS/cm)	190-284	192-268	20	02	2	27	
turbidity (NTU)	1.0-7.9	1.2-7.8	2	.4	2	.6	
pH (SU)	7.2-8.5	7.6-8.8	7	.4	8.6		
Flow (mgd) (Average over prior 10	88-140	42-97	14	43	3	8	
weeks)							
			Stat	ion 3			
	Pre-opera	tion Range	Jun 1	5 2007	Aug 1	7 2007	
	Jun	Aug					
water temperature (°C)	17.6-23.3	19.7-26.7	19	9.5	24	1.2	
dissolved oxygen (mg/L)	7.9-10.2	5.9-9.3	8	.8	6	.8	
dissolved oxygen (% saturation)	93-117	73-109	95	5.9	8	1.6	
specific conductivity (µS/cm)	189-290	194-265	20	03	2	28	
turbidity (NTU)	1.2-3.8	1.6-4.8		.2		.8	
pH (SU)	7.2-8.6	7.6-8.2		.4		.5	
Flow (mgd) (Average over prior 10	88-140	42-97	14	43	3	88	
weeks)							
				ion 4			
	Pre-operation	tion Range		5 2007	-	7 2007	
	Jun	Aug	Surface	Bottom	Surface	Bottom	
water temperature (°C)	17.8-23.5	19.7-30.2	19.2	19.2	24.1	24.1	
dissolved oxygen (mg/L)	7.9-11.8	6.1-8.9	7.8	8.3	5.0	3.5	
dissolved oxygen (% saturation)	92-134	72-117	84.5	89.5	60.0	41.8	
specific conductivity (µS/cm)	189-290	194-7013	205	204	305	548	
turbidity (NTU)	1.2-4.6	1.9-8.4	2.8	-	3.7	-	
pH (SU)	7.3-8.8	7.2-8.3	7.3	7.2	7.9	7.7	
Salinity (ppt)	-	-	-	-	0.15	0.27	
Flow (mgd) (Average over prior 10 weeks)	88-140	42-97	143	143	38	38	

Macroinvertebrates

This investigation focused on the invertebrate community as an indicator of conditions downstream of Lake Whitney. Invertebrates have long been used as indicators of environmental quality, and will reflect water quantity effects to the extent that water quantity affects water quality (e.g., dilution, runoff). In the extremes, water quantity can also affect invertebrates by altering the substrate (scouring or drying/oxidation), through dislodgment of biota with downstream transport, and through reduced available habitat under dry conditions. Most effects of water quantity are indirect, however, necessitating a considerable database to allow an analysis that accounts for other potentially influential factors. An initial survey of the Mill River downstream of Lake Whitney was conducted in 1998, from which it was determined that invertebrates might provide suitable indication of the impact of changing flow as a consequence of the re-activation of Lake Whitney as a water supply.

2007 raw data for benthic macroinvertebrates has been analyzed in several ways relevant to questions of flow impacts. Total benthic macroinvertebrate abundance in 2007 (Figure 3) varied considerably within and among stations. The obvious conclusion for 2007 as well as previous years, supported visually, is that invertebrates are more abundant at stations 1-3 than at station 4. There are both physical and chemical habitat changes between stations 3 and 4 that are more likely to be responsible for this difference than any variation in flow. The primary influence is tidal, with slower water velocities, changing direction of flow, and oscillating salinity at station 4.

In 2007 there was an increase in invertebrate abundance at stations 1 and 2, compared to 2006. However, abundance was still lower than 2005 for both stations. Compared to 2006, invertebrate abundance at station 3 in 2007 increased in June and decreased in August. 2007 invertebrate abundance at Station 4 increased in June and August compared to 2006 values. In 2005 we witnessed the largest numbers of invertebrates since the inception of the study program at stations 1 and 2 (Figures 3 and 4). In 2006 and 2007, abundance levels were within the range of values observed previously for stations 2-4 (Figure 4). In 2007, June invertebrate abundance at station 1 was the 2nd highest since study inception. Macroinvertebrate abundance was greatest at stations 1-3, and decreased at station 4, similar to previous years. Macroinvertebrate abundance increased between the June and August sampling events at stations 2 and 4, and decreased between sampling events at stations 1 and 3.

Taxonomically, the assemblage of invertebrates in the Mill River downstream of Lake Whitney exhibits variable richness (Figure 5), with between 7 and 21 taxa identified at each station for both sampling occasions in 2007. The findings in 2007 are comparable to previous years where the number of taxa present at each station varied between 6 and 28. 2007 richness has a wider range of values compared to the two previous years with the treatment facility online. Richness in 2005 ranged between 6 and 17 taxa, while 2006 richness ranged between 10 and 16 taxa. This assessment excludes the Chironomidae, which have only been identified below the family level at all stations beginning in 2006, and will be addressed separately.



A cumulative look at the abundance of invertebrates within the more common taxa encountered in 2005, 2006 and 2007 (Figure 6), indicates that the most common taxon (the caddisfly *Macrostemum*) is by far the most abundant. The next two most abundant taxa are the midges in the family Chironomidae, and an oligochete worm, *Nais communis*. The 15 most abundant taxa are shown in Figure 6, with the next 10 most abundant lumped together and the remaining 30 taxa lumped into yet another category for graphic comparison. Adding a third year of post-operational data resulted in midges becoming the 2nd most abundant and *Nais communis* becoming the 3rd most abundant invertebrate taxon collected. In addition, more taxa are present due to collection of 16 taxa in 2007 that had not been collected in 2005 or 2006.

The common taxa observed in any one year were also encountered in the other years. In 2005, two new taxa were collected, Donacia (leaf beetles) and Neophylax (caddisfly). Donacia was not observed in 2006 or 2007, but Neophylax was again collected in the 2006 and 2007 samples. In 2005, one specimen of Neophylax was collected at Station 5, while in 2006 specimens were collected at Stations 1 and 4, but only in June. Note that Station 5 was not sampled in 2006. In 2007, Neophylax was collected at stations 1, 2 and 3 but only in June. Of the 16 new taxa collected in 2007, only 3 were represented by more than 10 individuals when stations and sampling dates were combined. In previous years we found that less common taxa were not consistently observed over time or space. Rare taxa tend to be patchily distributed, and patchiness may be exacerbated by spatial habitat heterogeneity. Therefore, absence of such rare taxa in some samples or years may not mean that the taxa were not present in the lower Mill River system.

An alternative way to evaluate the macroinvertebrate data is to organize them by feeding groups. These groups have ecological meaning in terms of food resources and energy flow, and may be affected by flow insofar as flow affects food delivery from upstream, the growth of periphyton, and the accumulation of organic detritus. 2007 feeding group data varied between stations and among sampling dates (Figures 7-10). Stations 1-3 were dominated by collectors, filter feeders and shredders, while collectors and predators were most abundant at station 4. General patterns of feeding group abundance between post-operational years (2005-2007) appear similar, although slight shifts are present based on specific species occurrences.

Hilsenhoff Biotic Index values at each station were calculated and graphed against the10-week average flows prior to sampling for each year (Figures 11-15). The graphs do not include the HBI values for the September 2004 sampling event due to the Lake Whitney drawdown for upgrades to the dam related to the new treatment facility. Values for all years ranged from 4.65-8.21 at Station 1, 3.66-7.04 at station 2, 4.72-7.19 at station 3, 5.46-9.01 at station 4 and 5.86-7.41 at station five (Table 3).

To assess the impacts of the water treatment facility on the invertebrate community in the Mill River, pre-operation and post-operation data were grouped separately and graphed against the



flows for each sampling occasion. Flow was graphed against taxonomic richness, total individuals, evenness and diversity (Figures 16-19). Diversity values are affected by the number of taxa present at each station, while evenness is a normalized measure of diversity that puts all values on a scale of zero (low) to one (high). Pre-operation and post-operation data is similar for taxonomic richness and diversity. Evenness between pre and post-operation data is similar, although post-operational data appears to be slightly higher. Total number of individuals varies between data sets. Four of the five highest numbers of individuals at any station or date have occurred since the water treatment facility went online. Although slight differences in the data may be suggested visually, no trend in flow impacts is apparent.



10000 1000 Lake level manually lowered below spillway between Oct. 22-25 to conduct repairs related to April 15-16 storm. Daily average downstream river flows shown Million Gallons/Day (log scale) based on spillway overflows and estimated downstream release flows via blowoff and artificial waterfall 100 10 Lake level manually lowered below spillway (< 0.2 ft) on June 6 & 7 for dam inspection. Daily average downstream river flows shown based on spillway overflows and estimated downstream release flows via blowoff and artificial waterfall 1 Jan-0> Feb.0> Mar-O> Abros May-0> 0_{cf0>} 20-Unr Aug.0> Sep.0> Dec.0> ~0~mr Nov.o>

Lake Whitney Dam Downstream Flow

Figure 2. Mill River flows in 2007 measured at the Lake Whitney spillway.

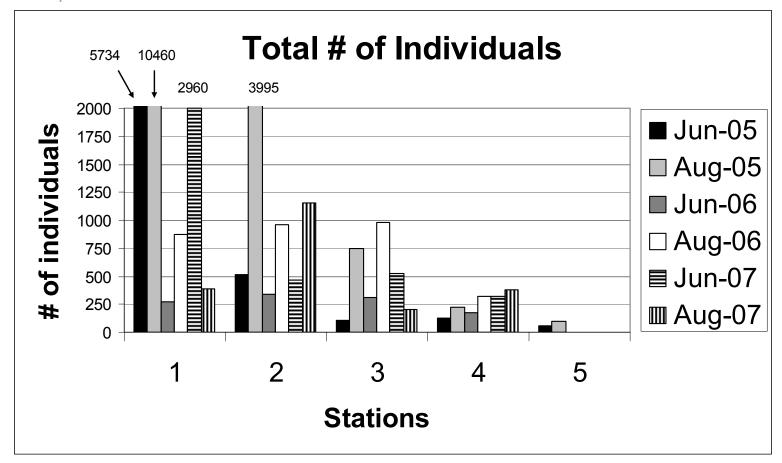


Figure 3. 2005, 2006 and 2007 benthic macroinvertebrate abundance over space and time in the Mill River, downstream of Lake Whitney. Macroinvertebrate abundance is based on two timed, two minute D frame net samples.

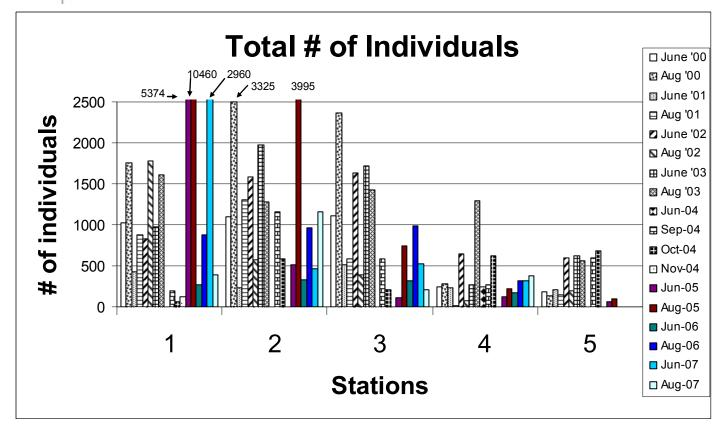


Figure 4. Total number of invertebrates over space and time in the Mill River, downstream of Lake Whitney for all years. These values are based on two timed, two minute D frame net samples.

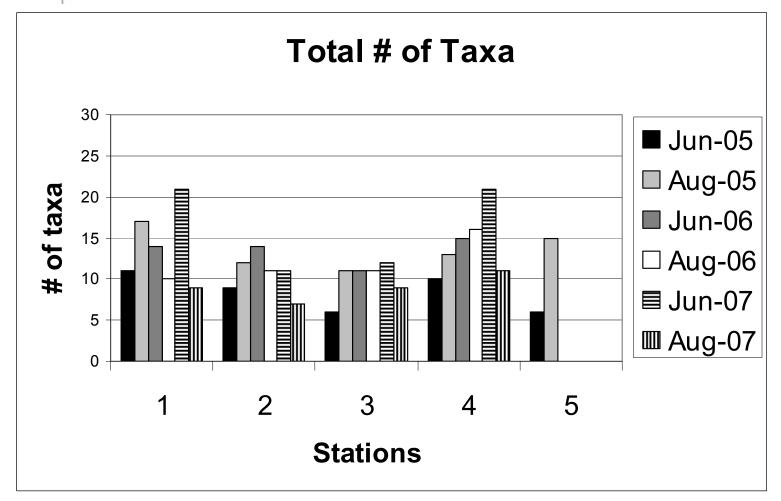


Figure 5. 2005, 2006 and 2007 benthic macroinvertebrate taxa abundance over space and time in the Mill River, downstream of Lake Whitney. Macroinvertebrate abundance is based on two timed, two minute D frame net samples.

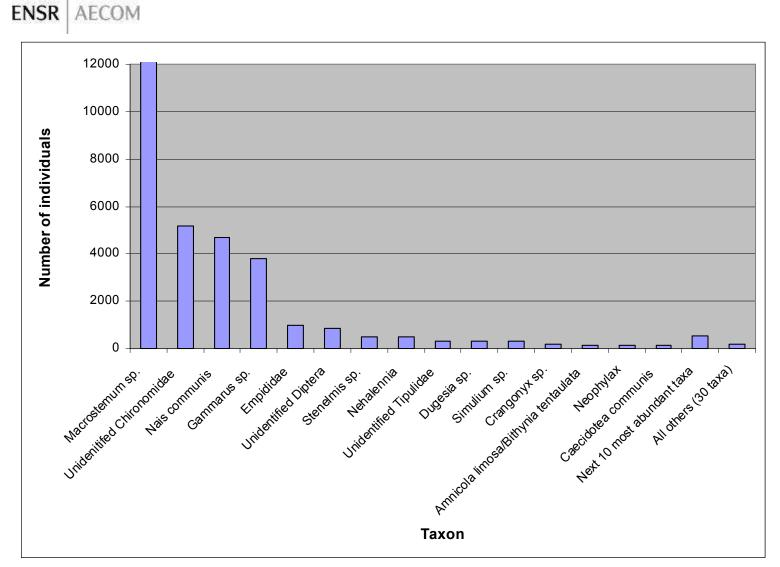


Figure 6. Pooled invertebrate abundance data for 2005, 2006 and 2007 in the Mill River, downstream of Lake Whitney. The 15 most abundant invertebrate taxa are graphed, after which the next 10 most abundant are grouped and the remaining individuals are grouped (30 taxa).

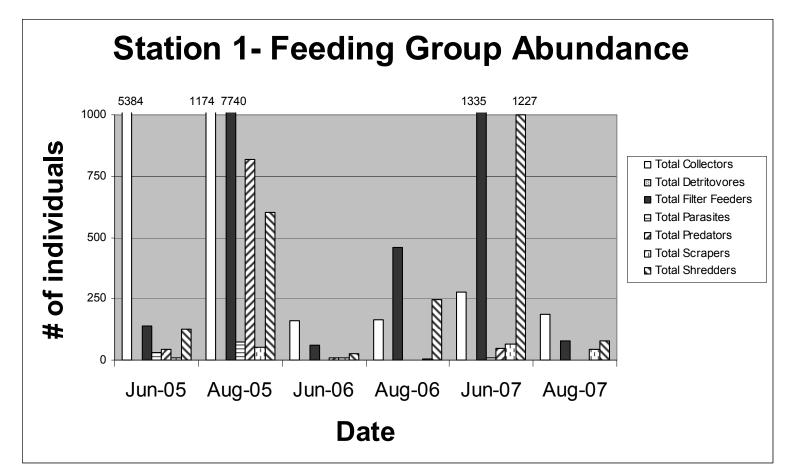


Figure 7. Feeding group presence at Station 1 in 2005, 2006 and 2007.

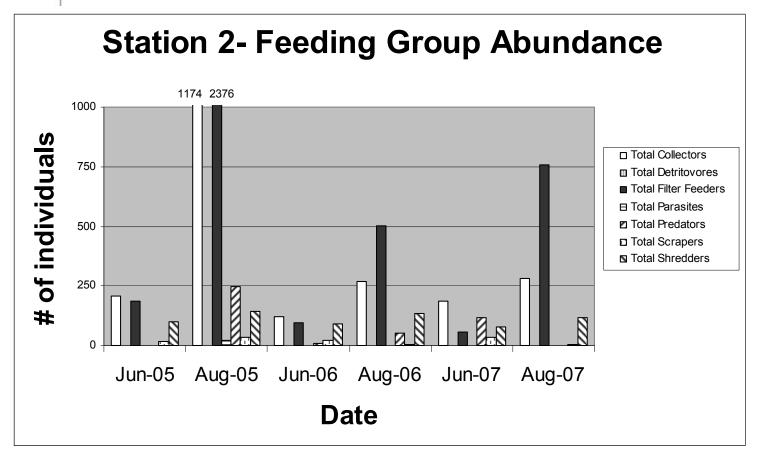


Figure 8. Feeding group presence at Station 2 in 2005, 2006 and 2007.

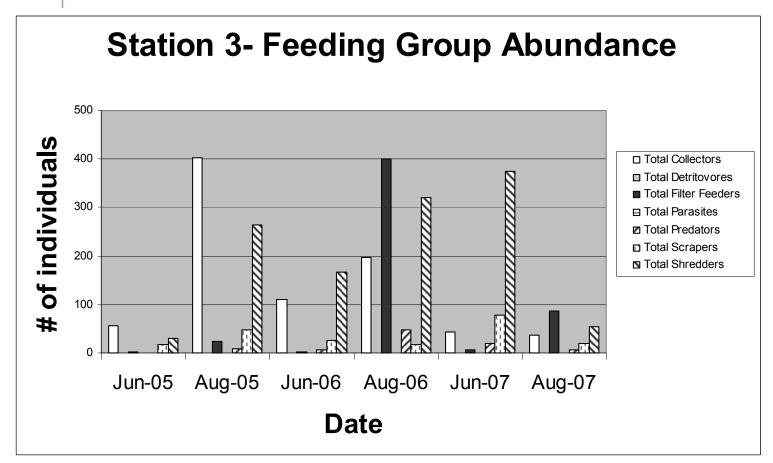


Figure 9. Feeding group presence at Station 3 in 2005, 2006 and 2007.

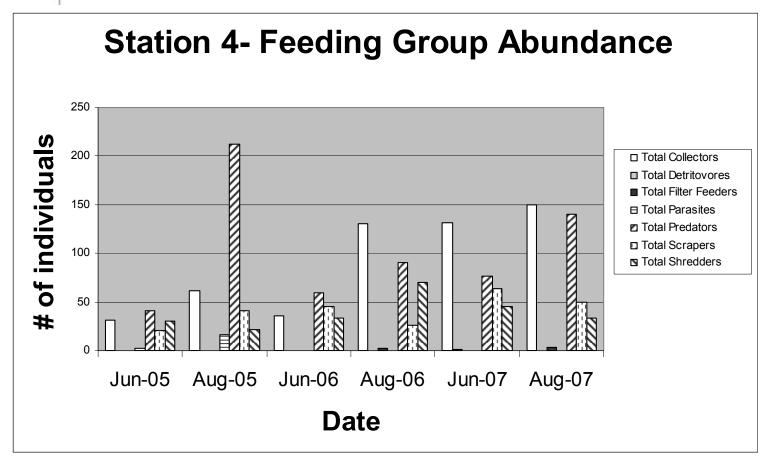


Figure 10. Feeding group presence at Station 4 in 2005, 2006 and 2007.

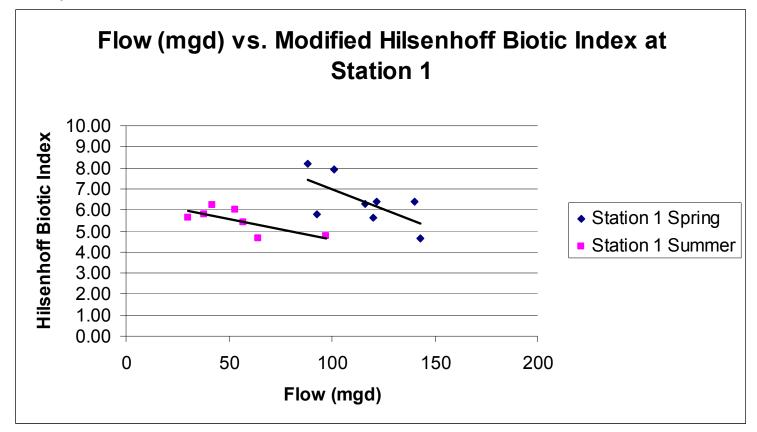


Figure 11. A graph of HBI values vs. average flow for 10 weeks prior to macroinvertebrate sampling for 2000-2007 at station 1. Flow values are based on water flow over the dam, downstream releases and blowoff.

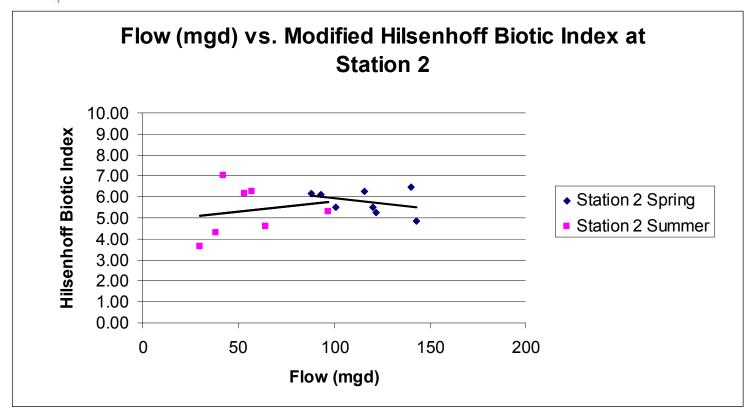


Figure 12. A graph of HBI values vs. average flow for 10 weeks prior to macroinvertebrate sampling for 2000-2007 at station 2. Flow values are based on water flow over the dam, downstream releases and blowoff.

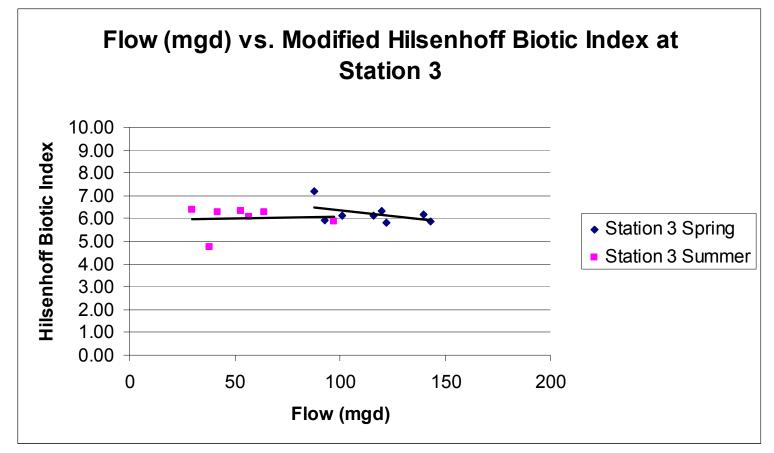


Figure 13. A graph of HBI values vs. average flow for 10 weeks prior to macroinvertebrate sampling for 2000-2007 at station 3. Flow values are based on water flow over the dam, downstream releases and blowoff.

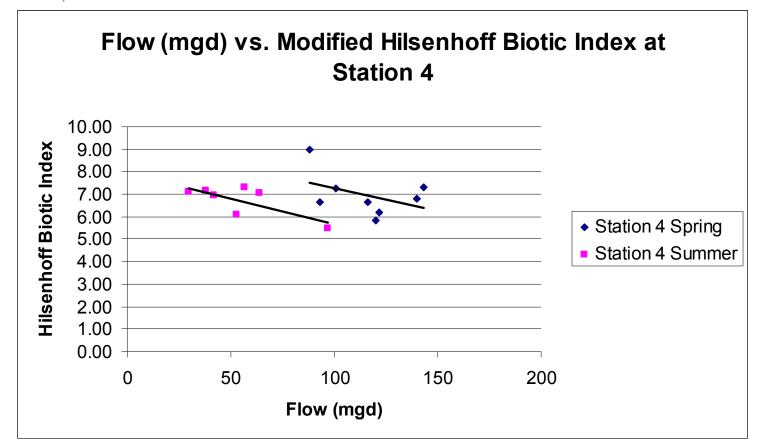


Figure 14. A graph of HBI values vs. average flow for 10 weeks prior to macroinvertebrate sampling for 2000-2007 at station 4. Flow values are based on water flow over the dam, downstream releases and blowoff.

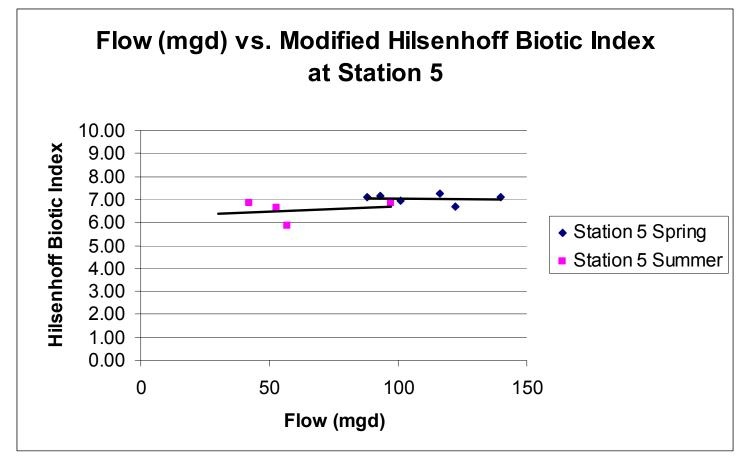


Figure 15. A graph of HBI values vs. average flow for 10 weeks prior to macroinvertebrate sampling for 2000-2005 at station 5. Flow values are based on water flow over the dam, downstream releases and blowoff.

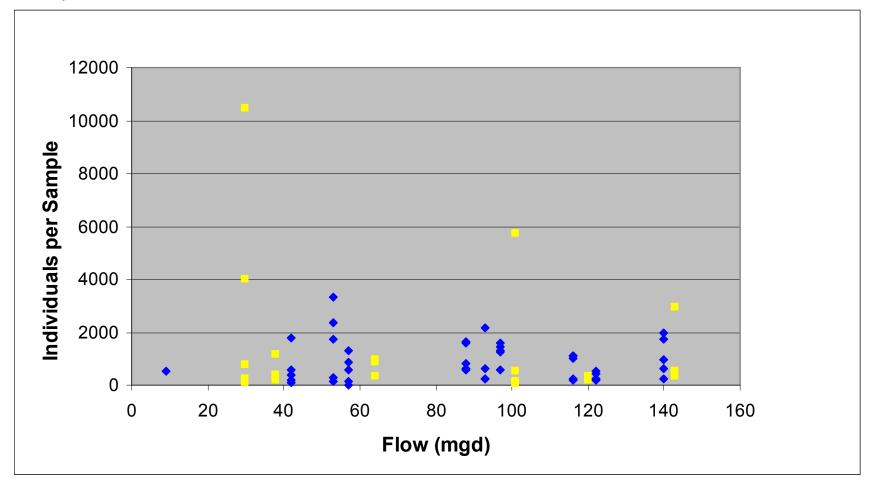


Figure 16. A graph of average flow for 10 weeks prior to macroinvertebrate sampling vs. total number of individuals for 2000-2007 invertebrate data. Pre-operation data is blue and post-operation data is yellow. Flow values are based on water flow over the dam, downstream releases and blowoff.

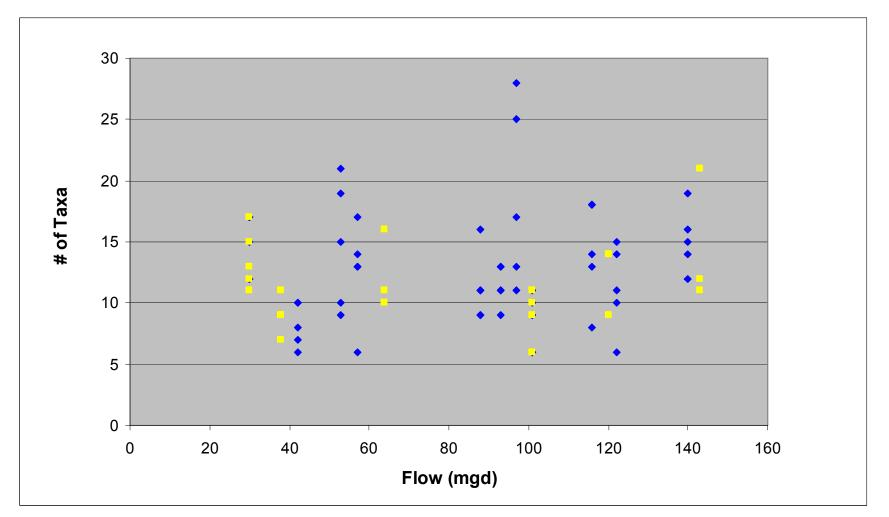


Figure 17. A graph of average flow for 10 weeks prior to macroinvertebrate sampling vs. number of taxa for 2000-2007 invertebrate data. Pre-operation data is blue and post-operation data is yellow. Flow values are based on water flow over the dam, downstream releases and blowoff.



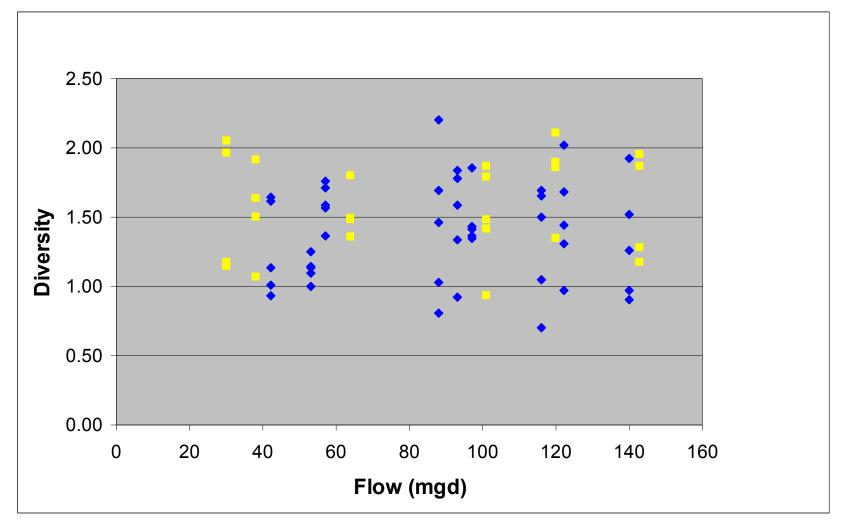


Figure 18. A graph of average flow for 10 weeks prior to macroinvertebrate sampling vs. diversity for 2000-2007 invertebrate data. Pre-operation data is blue and post-operation data is yellow. Flow values are based on water flow over the dam, downstream releases and blowoff.

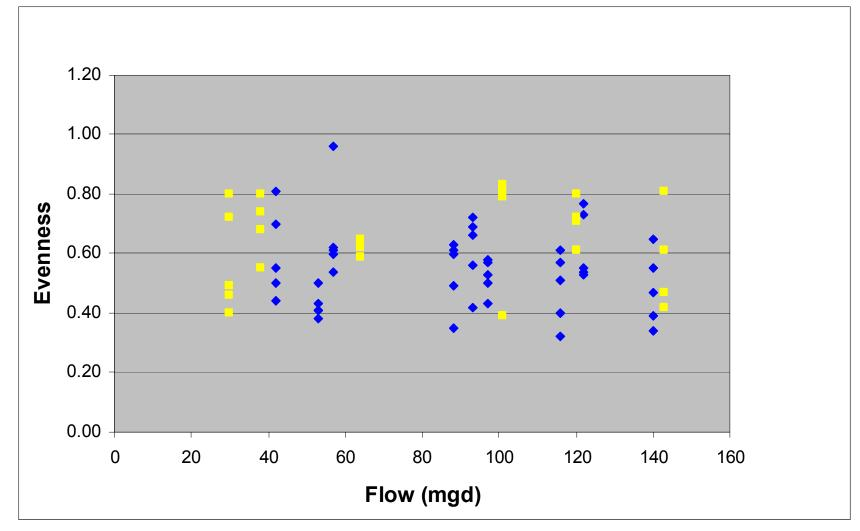


Figure 19. A graph of average flow for 10 weeks prior to macroinvertebrate sampling vs. evenness for 2000-2007 invertebrate data. Pre-operation data is blue and post-operation data is yellow. Flow values are based on water flow over the dam, downstream releases and blowoff.



 Table 3. Tabular results of the Modified Hilsenhoff Biotic Index values for 2000-2007 at each station and the corresponding flows. Flow data for September 2004 are not available due to the Lake Whitney drawdown for maintenance.

		200	00	2	001	20	02	20	03	2	004	20	05	20	06	20	07
	June	/	August	June	August	June	August	June	August	June	September	June	August	June	August	June	August
Station 1	6.	.31	6.00	6.40	5.39	8.21	6.25	6.37	4.75	5.79	6.83	7.91	5.61	5.65	4.65	4.63	5.8
Station 2	6.	.27	6.18	5.24	6.25	6.18	7.04	6.44	5.32	6.13	6.04	5.51	3.66	5.49	4.62	4.86	4.29
Station 3	6.	.13	6.33	5.8	6.08	7.19	6.25	6.20	5.85	5.90	5.58	6.13	6.39	6.34	6.30	5.88	4.72
Station 4	6.	.67	6.08	6.2	7.29	9.01	6.95	6.81	5.46	6.66	6.76	7.23	7.09	5.82	7.07	7.31	7.16
Station 5	7.	.25	6.62	6.6	5.86	7.10	6.83	7.10	6.85	7.14	7.41	6.93	6.91	*	*	*	*
Flow (mgd)	1	116	53	122	2 57	88	42	140	97	93		101	30	120	64	143	38

* Station 5 was eliminated from the sampling program in 2006

Table 4. Modified HBI values	with suggested water	r quality designation	and degree of organic pollution.	Table taken from
Mandeville 2002.				

Biotic Index	Water Quality	Degree of Organic Pollution
0.00-3.50	Excellent	No apparent organic pollution
3.51-4.50	Very Good	Possible slight organic pollution
4.51-5.50	Good	Some organic pollution
5.51-6.50	Fair	Fairly significant organic pollution
6.51-7.50	Fairly Poor	Significant organic pollution
7.51-8.50	Poor	Very significant organic pollution
8.51-10.00	Very Poor	Severe organic pollution

2007 Lower Mill River Chironomid Taxonomic Study

Analysis of Mill River chironomids from all 2007 samples collected at stations 1-4 during June and August was conducted to assess variability in responses to hydrologic changes among subclassifications of chironomids beyond family level. Previous identification to just the family level was consistent with the methods used for other invertebrates. Further identification of chironomids involves addition sample preparation and examination at higher magnification, which was performed on a subset of previous samples in 2005 to assess potential richness increases. On the advice of a member of the Whitney Environmental Study Team that provides oversight for the overall environmental monitoring program, the SCCRWA agreed to expand sample analysis going forward to include this more detailed assessment of chironomids, although there is no pre-operational data to which these new data can be compared. Identifications followed Epler (2001) a recent and standard references for this group, with consideration of Simpson and Bode (1980), an older but more regionally appropriate text.

The results presented in Table 4 demonstrate moderate taxonomic richness and fairly consistent composition between stations and dates. There were a total of eight (8) taxa identified in 2007, representing four sub-families of the Chironomidae. Only three species occurred in a majority of samples. The dominant taxon varied slightly between stations and sampling dates but three taxa were the most common. The three most common chironomids in the June 2007 samples, in order of abundance were, *Dicrotendipes neomodestus, Cricotopus trifascia*, and *Polypedilum flavum*. All three taxa are common, and were also the dominant species encountered during the 2006 analysis. In August, the same three taxa were the dominants but there was a slight shift in abundance. The most common taxon present was *Polypedilum flavum*, followed by *Cricotopus trifascia*, and *Dicrotendipes neomodestus*. *Cardiocladius obscurum* and *Cricotopus intersectus* were the other two chironomid species found in at least half the samples, but at much lower numbers than the other three mentioned here. Remaining chironomid taxa were found at low densities in just a few samples. Compared to 2006, 2007 chironomid species richness (8 taxa vs. 14 taxa) and total number of individuals decreased; however the dominant species in both years were the same.

The ecological indications of virtually all encountered species were of minimal water quality preference (found in a wide range of chemical conditions), high tolerance for elevated nutrients and organic matter (eutrophic conditions), and wide tolerance of current speed with a general preference for moderate to high velocities. The ecological indications of the chironomid species present in the Mill River downstream of the Lake Whitney dam are entirely consistent with observed conditions.



			1-Ju	n-06			17-A	ug-06			19-Jı	un-07			15-A	ug-07	
			Stat	ions			Stat	ions			Stat	ions			Stat	ions	
Taxon	WQ Tolerance	1	2	3	4	1	2	3	4	1	2	3	4	1	2	3	4
Chironominae																	
Chironomini																	
Chironomus riparius	10					2											
Dicrotendipes neomodestus	8				1	28	80	15	18	42	1	11		12	5	6	5
Glyptotendipes lobiferus	10			5	2	3	6	10	14		3			8	10		
Paratendipes albimanus	6					6	8										
Polypedilum flavum	6	30	40	55	8	52	48	24	30	8	11	1		6	31	5	7
Polypedilum braseniae	6				1												
Polypedilum sp.	6							1									
Tanytarsini																	
Paratanytarsus sp.	6							1									
Rheotanytarsus exiguus group	6				3		3	4		13					5		1
Orthocladiinae																	
Cardiocladius obscurum	6												12	2	2	2	
Cricotopus trifascia	6	5	3	17	2	10		30	22				23	10	14	9	7
Cricotopus intersectus	7		5		2	4	6	12		2	3			1	4		
Cricotopus tibialis	7		1														
Cricotopus sylvestris	7		3	1													
Eukiefferiella tirolensis	8	8															
Tanypodinae																	
Procladius sp.	9											2					

Table 5. Tabular results of the 2006 and 2007 Chironomid analysis.



DISCUSSION

Hydrologic conditions in 2007 varied between sampling events, but flows did not appear to have a negative impact on the benthic ecology of the river. Channel width and depth at each station were comparable to the range of values measured previously. In April 2007, a nor'easter was responsible for raising the river level to the base of the covered bridge. High flows exceeding 1 billion gallons per day related to the nor'easter may have scoured the bottom and washed invertebrates downstream, but invertebrate abundance was still high in June. Although August sampling occurred after a dry period, there was still an adequate amount of suitable benthic habitat available for macroinvertebrates and other aquatic organisms. One point of interest during the August sampling event was the presence of blue crabs at all stations. ENSR was able to collect and/or visually observed more than 20 adult blue crabs in the Mill River at station 1. ENSR has never observed blue crabs as far upstream as station 1, and has never seen such high numbers of blue crabs, yet salinity values were not elevated.

Differences in macroinvertebrate taxonomic composition between the upstream (stations 1 through 3) and downstream stations (station 4) may be ascribed mostly to differences in physical habitat and salinity exposure. Freshwater invertebrate tolerance to salinity is not well known, but some of the taxa found in the lower Mill River during previous years (e.g., scuds, damselflies, chironomid midges, beetles, and pulmonate snails) are found in relatively high numbers in moderately saline lakes (Colburn 1988; Alcocer et al. 1998).

The strikingly high invertebrate abundance at Stations 1 and 2 in 2005 was followed by a return to more typical densities in 2006. Initial recolonization of new substrates at station 1 in 2005, along with favorable flows and velocities after a period of diversion at Stations 1 and 2, likely resulted in the observed increases in abundance. It is possible however, that these inflated values could not be sustained long-term and declined in 2006, especially with elevated water velocities as experienced during multiple large storms and elevated summer downstream flows associated with a drawdown of the reservoir. High numbers of invertebrates were again present in the June 2007 sample at station 1. Although average spring flows 10 weeks preceding sampling were the highest recorded since study inception, and a large April nor'easter resulted in increased flows and velocities, the 5th highest invertebrate abundance for any station on any date occurred in June 2007. Rapid recolonization ability or adaptations to withstand high flows may be responsible for increased abundance of some species after high flow events.

No clear patterns are apparent in the 2007 feeding group analysis. Collectors, filter feeders and shredders were the dominant feeding groups in June for station 1. Station 2 was dominated by collectors and predators in June, but shredder and filter feeder abundance decreased substantially compared to station 1. Changes between June and August samplings varied between stations and may be related to changes in habitat or water quality, although no significant differences were noted on the days of sampling. Feeding groups that were abundant

at one station were not necessarily abundant at the next downstream station even when the stations are very close (e.g., stations 1 and station 2). Major shifts in feeding groups tend to be related to shifts in individual species abundance. *Macrostemum sp.*, a filter feeding caddisfly, was the most abundant taxon at station 1 in June and at station 2 in August. The first appearance of *Macrostemum* in the study area in great numbers (>500) occurred in 2003, and it has been abundant in each of the subsequent years.

In general, the macroinvertebrate assemblages observed in the Mill River were indicative of intermediate stream community health. The taxa collected at the four stations located along the Mill River may be commonly found in a range of environments (e.g., worms, scuds, prosobranch snails, caddisflies, mayflies). HBI values at stations 1-3 were within the fair category for most years while stations 4 and 5 were within the fairly poor category (Table 3). Most taxa found were typical of urban freshwater habitats (Walsh et al. 2001), where water quality impacts are common. Midges (Diptera, Chironomidae) and worms (Oligochaeta, Nais communis), which were common invertebrates, can be found in a variety of freshwater habitats (Wetzel 2001c), but their dominance in a community is often regarded as a sign of degraded conditions. However, the most common invertebrate again in 2007, Macrostemum sp., is less tolerant of pollution. The data show decreased numbers of *Macrostemum* in the downstream direction, indicating less favorable habitat or water quality conditions, such as dissolved oxygen and salinity. Dissolved oxygen (DO) monitoring conducted by SCCRWA has indicated that low flows in late summer/early fall lead to DO values consistently <5mg/L at station 4. In June, Macrostemum were only present at stations 1 and 2, but they were present at all stations in August.

This study represents the third year of post-operational macroinvertebrate data related to the withdrawal of water in Lake Whitney. As such, although we have attempted to make comparisons, not enough data have been collected to facilitate longer term comparisons among sites or within sites over time as they relate to the activation of the water treatment facility. Initial impressions from these data should be tempered with the larger data set that will be generated over the course of the planned study. Comparisons of flow and pre and post-operational data available thus far do not suggest any impacts of the water treatment facility going online.

As noted in the summary report for the 2000-2004 pre-operational monitoring program, changes in the invertebrate community over time may be a consequence of many environmental factors, including the desiccation of the stream during the dry summer months, changes in water quality, altered food abundance and quality, and predation effects. Flow is only one factor, and is likely to have more indirect effects at low levels. Variability in flow, inducing instability, may also be a potent factor in structuring the benthic macroinvertebrate community of the lower Mill River, and is linked to water quality issues (including dilution of contaminants from upstream and salinity from downstream), altered physical habitat, and available food resources. One water quality issue that may be present in the Mill River but not detected in the water chemistry results is the

impact of sewage inputs into Mill River. During the August 2007 sampling event, the strong smell of sewage was present at station 3 in the vicinity of the Whitneyville Sewage Pump Station in Hamden.. This was the result of a leak in the pressurized sanitary sewer first reported by SCCRWA environmental staff in 2002, which discharged to a stormwater outfall adjacent to the Mill River. The Greater New Haven Water Pollution Control Authority (GNHWPCA) assumed ownership of the pump station from the Town of Hamden WPCA in 2005 and in the fall of 2007 conducted extensive repairs to a sewer serving the pump station.

Reduced flow may decrease invertebrate density and diversity (Gørtz 1998; Brunke et al. 2001), but flow interacts closely with the physical structure of the habitat. Streams with relatively low flow but a high degree of habitat heterogeneity (coarse detritus, rocks, submerged vegetation) may still support high invertebrate density, taxonomic richness and diversity (Brunke et al. 2001). Increased vegetation cover may be expected at lower flow regimes, thus counterbalancing (at least in part) the potentially negative effects of decreased flow by increasing substrate heterogeneity. Relatively rapid response of invertebrate communities suggests that recovery will occur within months after a drought period. In the Mill River, macroinvertebrate density tends to increase slightly with decreasing flow.

Effects of increased salinity on the lower Mill River invertebrate assemblages are difficult to predict, but would seem likely to be more severe than minor changes in flow. Reduced freshwater flow could increase salinity effects. Most of the taxa found in this survey may withstand small increases in salinity, with invertebrate communities shaped more by physical habitat characteristics than those fluctuations in salinity (Alcocer et al. 1998). However, effects of possible tide-related bursts in salinity, exacerbated by lower flow or removal of tide gates, could shift the community to a taxa-poor, low-diversity assemblage dominated by high salinity tolerant taxa (Wolfram et al. 1999). The current community at station 4, where salinity exposure is periodically elevated, already exhibits this condition. The upstream portion of the lower Mill River (stations 1 through 3) appears unlikely to be significantly affected by tide-driven salinity bursts, because of its higher elevation.



LITERATURE CITED

- Alcocer J., E. Escobar, A. Lugo, & L. Peralta, 1998. Littoral benthos of the saline crater lakes of the basin of Oriental, Mexico. *International Journal of Salt Lake Research* 7: 87-108
- Allan J. D., 1995. Stream Ecology Structure and Function of Running Waters. Chapman & Hall, London, UK.
- Barbour M. T., J. Gerritsen, B. D. Snyder, & J. B. Stribling, 1999. Rapid bioassessment protocols for use in streams and wadeable rivers: periphyton, benthic macroinvertebrates and fish. Second edition. EPA 841-B-99-002. USEPA, Office of Water. Washington, DC.
- Beckett D. C., P. A. Lewis, & J. H. Green, 1998. Where have all the Crangonyx gone? The disappearance of the amphipod Crangonyx pseudogracilis, and subsequent appearance of Gammarus nr. fasciatus, in the Ohio River. *The American Midland Naturalist* 139: 201-209
- Brown K. M., 1991. Mollusca: Gastropoda. Pp. 285-314 in: Ecology and Classification of North American Freshwater Invertebrates, J. H. Thorp & A. P. Covich editors. Academic Press, San Diego, CA.
- Brunke M., A. Hoffman, & M. Pusch, 2001. Use of mesohabitat specific relationships between flow velocity and river discharge to assess invertebrate minimum flow requirements. *Regulated Rivers: Research & Management* 17: 667-676
- CH2M Hill, 2001. 2001 monitoring of Mill River dissolved oxygen and salinity Hamden and New Haven, CT. Report for the SCCRWA.
- CH2M Hill, 2002. 2002 Water Quality Monitoring, Mill River, Hamden and New Haven, CT. Report for the SCCRWA.
- CH2M Hill, 2005. 2005 Water Quality Monitoring, Mill River, Hamden and New Haven, CT. Report for the SCCRWA.
- CH2MHill, 2008. 2007 Water Quality Monitoring, Mill River, Hamden and New Haven, CT. Report for the SCCRWA.
- Colburn E. A., 1988. Factors influencing species diversity in saline waters of Death Valley, USA. *Hydrobiologia* 158: 215-226



- Crow G. E., and C. B. Hellquist, 1980. Aquatic Vascular Plants of New England. Part 1 through8. Series of bulletins published by the New Hampshire Agricultural Experiment Station,University of New Hampshire. Durham, NH.
- Diehl S., & R. Kornijów, 1998. Influence of submerged macrophytes on trophic interactions among fish and macroinvertebrates. Pp. 24-46 in: The Structuring Role of Submerged Macrophytes in Lakes; E. Jeppesen, Ma. Søndergaard, Mo. Søndergaard, and K. Christoffersen Editors. Springer-Verlag, New York, NY.
- ENSR, 1998. Aquatic biological assessment of the Lower Mill River Hamden, Connecticut. Final Report to the SCCRWA, 1998.
- ENSR, 2000. Benthic biological assessment of the Lower Mill River Hamden / New Haven (CT). Final report to the SCCRWA, 2000.
- ENSR, 2001. Benthic biological assessment of the Lower Mill River Hamden / New Haven (CT). Final report to the SCCRWA, 2001.
- Epler, J. H. 2001. Identification manual for the larval chironomidae (Diptera) of North and South Carolina. USEPA Region IV, Atlanta Ga.
- Gørtz P., 1998. Effects of stream restoration on the macroinvertebrate community in the River Esrom, Denmark. *Aquatic Conservation: Marine and Freshwater Ecosystems* 8: 115-130
- Hixon M. A., & B. A. Menge, 1991. Species diversity: prey refuges modify the interactive effects of predation and competiiton. *Theoretical Population Biology* 39: 178-200
- Lombardo P., 1997. Predation by Enallagma nymphs (Odonata, Zygoptera) under different conditions of spatial heterogeneity. *Hydrobiologia* 356: 1-9
- Merritt R. W., & K. W. Cummins (editors), 1996. An Introduction to the Aquatic Insects of North America, third Edition. Kendall/Hunt Publishing, Dubuque, IA.
- Peckarsky B. K., P. R. Fraissinet, M. A. Penton, & D. J. Conklin Jr., 1993. Freshwater Macroinvertebrates of Northeastern North America. Cornell Univ. Press, Ithaca, NY.
- Pip E., 1986. The ecology of freshwater gastropods in the central Canadian region. *Nautilus* 100: 56-66
- Rozan T. F., & G. Benoit, 2001. Mass balance of heavy metals in New Haven Harbor, Connecticut: predominance of nonpoint sources. *Limnology and Oceanography* 46: 2032-2049



- Sabo M. J., C. F. Bryan, W. E. Kelso, & D. A. Rutherford, 1999. Hydrology and aquatic habitat characteristics of a riverine swamp: I. Influence of flow on temperature and water chemistry. *Regulated Rivers: Research & Management* 15: 505-523
- Simpson, K. & R. Bode. 1980. Common larvae of Chironomidae (Diptera) from New York State streams and rivers. Bull. # 439, NY State Museum, Albany, NY.
- Thorp J. H., & A. P. Covich (editors), 1991. Ecology and Classification of North American Freshwater Invertebrates. Academic Press, San Diego, CA.
- Walsh C. J., A. K. Sharpe, P. F. Breen, & J. A. Sonneman, 2001. Effects of urbanization on streams of the Melbourne region, Victoria, Australia. I. Benthic macroinvertebrate communities. *Freshwater Biology* 46: 535-551
- Wetzel R. G., 2001a. Oxygen. Chapter 9 in: Limnology Lake and River Ecosystems, 3rd edition. Academic Press, San Diego, CA.
- Wetzel R. G., 2001b. The inorganic carbon complex. Chapter 11 in: Limnology Lake and River Ecosystems, 3rd edition. Academic Press, San Diego, CA.
- Wetzel R. G., 2001c. Littoral and profundal benthic communities of lakes. Pp. 702-705 in: Limnology Lake and River Ecosystems, 3rd edition. Academic Press, San Diego, CA.
- Wolfram G., K. Donabaum, M. Schagerl, & V. A. Kowarc, 1999. The zoobenthic community of shallow salt pans in Austria preliminary results on phenology and the impact of salinity on benthic invertebrates. *Hydrobiologia* 408/409: 193-202



APPENDIX A

2005-2007 Benthic Macroinvertebrate Data

							13-Jun-05				2	3-Aug-05		
					1	2	Stations 3	4	5 1		2	Stations 3	4	e
	Order Hirudinea	Family Glossiphoniidae	Genus/Species Glossiphonia complanata	Feeding Group Parasite										
ielida	Hirudinea	Glossiphoniidae	Placobdella sp.	Parasite										
	Hirudinea Oligochaeta	Lumbriculidae	Hirudinia Unidentified Lumbriculidae	Parasite Collector	30					53	10			
nelida	Oligochaeta	Naididae	Nais communis	Collector	4127	55		17		367	7	13		
	Oligochaeta Oligochaeta	Oligochaeta Tubificidae	Unidentified Oligochaeta Limnodrilus hoffmeisteri	Collector Collector						20				
	Oligochaeta Polychaeta	Tubificidae Ampherididae	Unidentified Tubificidae Unidentified Ampherididae	Collector Detritivore										
nelida	Polychaeta	Capitellidae	Heteromastus filiformis	Detritivore										
	Polychaeta Polychaeta	Spionidae Spionidae	Marenzellaria viridis Polydora sp.	Filter Feeder Detritivore										
ichnida ichnoidea	Trombidiformes Hvdracarina	Lebertiidae Arrenuridae	Lebertia sp. Unidentified Arrenuridae	Predator Parasite				2				1	3	
alvia	Veneorida	Pisidiidae	Pisidium sp.	Filter Feeder				2					5	
	Cladocera Amphipoda	Corophiidae	Cladocera Corophium sp. (juvenile)	Collector Filter Feeder										
ustacea	Amphipoda Amphipoda	Crangonyctidae Gammaridae	Crangonyx sp. Gammarus sp.	Shredder Shredder	77 50	18 82	30	30	12	67 247	137	264	15	
	Cumacea	Nannasticidae	Almyracuma proximoculi	Shredder	00	02	30	30	12	247	137	204	15	
	Decapoda Decapoda	Palaemonidae Palaemonidae	Paleomonetes vulgaris Paleomonetes paludosus	Shredder Shredder										
ustacea	Decapoda	Portunidae	Carcinus maenus	Shredder										
	Isopoda Isopoda	Asellidae Asellidae	Caecidotea communis Lirceus/Acellus sp. (communis)	Collector Shredder										
	Hydroida Coleoptera	Hydridae Brachyceridae	Hydra sp. Brachycerus sp.	Predator Collector					2			1		
ecta	Coleoptera	Chrysomelidae	Donacia	Shredder					2			1	7	
ecta ecta	Coleoptera Coleoptera	Coleoptera Curculionidae	Unidentified Coleoptera Unidentified Curculionidae	Predator Shredder										
secta	Coleoptera	Dryopidae	Helichus sp.	Predator	10	40	40	3		20	24	10	20	
ecta	Coleoptera Coleoptera	Elmidae Haliplidae	Stenelmis sp. Peltodytes	Scraper Shredder	10	16	18			20	24	48	20	
ecta iecta	Coleoptera Coleoptera	Hydrophilidae Psephenidae	Berosus sp. Unidentified Psephenidae	Predator Predator		2		2		20			3	
ecta	Diptera	Atrichopogon	Atrichopogon	Predator	10			3						
	Diptera Diptera	Ceratopognidae Chironomidae	Unidentified Ceratopognidae Unidenitifed Chironomidae	Predator Collector	1130	139	35	14	22	747	1087	385	48	
secta secta	Diptera Diptera	Diptera Empididae	Unidentified Diptera Empididae	Collector Predator	127	15	21			40 533	80 227	4	7	
ecta	Diptera	Empididae	Hemerodromia sp.	Filter Feeder							221			
	Diptera Diptera	Simuliidae Tabanidae	Simulium sp. tabanidae	Filter Feeder Predator	50 33	39				33				
ecta	Diptera	Tachinidae	Ceracia	Parasite						287	7			
ecta	Diptera Ephemeroptera	Tipulidae Baetidae	Unidentified Tipulidae Baetis sp	Shredder Collector					2	287		1	6	
	Ephemeroptera Ephemeroptera	Caenidae Ephemerellidae	Caenis sp. Unidentified Ephemerellidae	Collector Collector										
secta	Ephemeroptera	Heptageniidae	Stenonema sp.	Scraper										
	Ephemeroptera Hemiptera	Oligoneuridae Aphididae	Isonychia sp. aphididae	Collector Predator									133	
	Hemiptera Heteroptera	Hemiptera Gerridae	Unidentified Hemiptera Unidentified Gerridae	Predator Predator										
ecta	Heteroptera	Gerridae	Rheumatobates sp.	Predator										
	Heteroptera Heteroptera	Mesoveliidae Veliidae	Mesovelia sp. Microvelia	Predator Predator										
secta	Neuroptera	Sisyridae	Sisyira sp.	Predator										
secta secta	Odonata Odonata	Calopterygidae Coenagrionidae	Calopteryx spp Argia sp.	Predator Predator										
secta secta	Odonata Odonata	Coenagrionidae Coenagrionidae	Ischnura/Enallagma sp. Nehalennia	Predator Predator				36	16				73	
secta	Odonata	Cordulegastridae	Epitheca	Predator					10				73	
secta secta	Odonata Odonata	Corduliidae Corduliidae	Didymops sp. Somatochlora sp.	Predator Predator										
secta	Odonata		Anisoptera (juvenile)	Predator										
secta	Odonata Trichoptera	Brachycentridae	zygoptera tragments Brachycentrus sp.	Predator Filter Feeder										
	Trichoptera Trichoptera	Brachycentridae Glossosomatidae	Micrasema sp. Glossosoma	Filter Feeder Scraper										
secta	Trichoptera	Hydropsychidae	Hydropsyche sp.	Fliter Feeder							0070	~ ~ ~		
secta secta	Trichoptera Trichoptera	Hydropsychidae Hydropsychidae	Macrostemum sp. Parapsyche sp.	Filter Feeder Filter Feeder	90	145	3		/	707	2376	24		
	Trichoptera Trichoptera	Hydroptilidae Hydroptilidae	Agraylea sp. Orthotrichia sp.	Parasite Predator						20	10	1	13	
ecta	Trichoptera	Hydroptilidae	Oxyethira sp.	Predator										
	Trichoptera Trichoptera	Leptoceridae Leptoceridae	Ceraclea sp. Mystacides sp.	Collector Collector										
secta	Trichoptera	Leptoceridae	Triaenodes sp.	Shredder										
	Trichoptera Trichoptera	Limnephilidae Limnephilidae	Rossiana sp. Unidentified Limnephilidae	Scraper Scraper										
	Trichoptera Trichoptera	Philopotamidae Psychomyiidae	Chimarra spp Psychomyia sp.	Filter Feeder Collector										
secta	Trichoptera	Uenoidae	Neophylax	Shredder										
	Amphipoda Decapoda	Hyalellidae Cambaridae	Hyalella azteca Orconectes limosus	Collector Shredder										
lacostraca	Decapoda Sessilia	Cambaridae	Unidentified Cambaridae	Shredder Filter Feeder			1		2					
llusca	Bivalvia	Balanidae Sphaeriidae	Balanus improvisus Unidentified Sphaeriidae	Scraper										
	Gastropoda Gastropoda	Ancylidae Gastropoda	Ferrissia rivularis Unidentified Gastropoda	Scraper Scraper										
llusca	Gastropoda	Hydrobiidae	Amnicola limosa/Bithynia tentaulata	Scraper						33			13	
	Gastropoda Gastropoda	Hydrobiidae Lymnaeidae	Pomatiopsis sp. Lymnaea columella	Scraper Scraper										
llusca	Gastropoda	Physidae	Physa sp.	Scraper				3					8	
	Gastropoda Gastropoda	Planorbidae Planorbidae	Gyraulus circumstriatus Gyraulus deflectus	Scraper Scraper										
llusca	Gastropoda Gastropoda	Planorbidae Planorbidae	Gyraulus parvus Helisoma sp.	Scraper				15			10			
llusca	Gastropoda	Pleuroceridae	Pleurocera sp.	Scraper Scraper				15			10			
	Gastropoda Nemertea	Valvatidae Nemertea	Valvata tricarinata Unidentified Nemertea	Scraper Predator						33				
irbellaria	Tricladida	Dugesiidae	Dugesia sp.	Predator						233	20	7		

						1-Jun				1-Au		
					1	Static 2	ns 3	4	1	Stati 2	ons 3	4
Class Annelida	Order Hirudinea	Family Glossiphoniidae	Genus/Species Glossiphonia complanata	Feeding Group Parasite								
Annelida	Hirudinea	Glossiphoniidae	Placobdella sp.	Parasite								
Annelida Annelida	Hirudinea Oligochaeta	Lumbriculidae	Hirudinia Unidentified Lumbriculidae	Parasite Collector								
Annelida Annelida	Oligochaeta Oligochaeta	Naididae Oligochaeta	Nais communis Unidentified Oligochaeta	Collector Collector	14	2		4	5			
Annelida	Oligochaeta	Tubificidae	Unidentified Tubificidae	Collector				4				
Annelida Annelida	Oligochaeta Polychaeta	Tubificidae Ampherididae	Limnodrilus hoffmeisteri Unidentified Ampherididae	Collector Detritivore								
Annelida Annelida	Polychaeta Polychaeta	Capitellidae	Heteromastus filiformis	Detritivore								
Annelida Annelida	Polychaeta	Spionidae Spionidae	Marenzellaria viridis Polydora sp.	Filter Feeder Detritivore								
Arachnida Arachnoidea	Trombidiformes Hydracarina	Lebertiidae Arrenuridae	Lebertia sp. Unidentified Arrenuridae	Predator Parasite							5	
Bivalvia	Veneorida	Pisidiidae	Pisidium sp.	Filter Feeder								2
Branchiopoda Crustacea	Cladocera Amphipoda	Corophiidae	cladocera Corophium sp. (juvenile)	Collector Filter Feeder								
Crustacea Crustacea	Amphipoda Amphipoda	Crangonyctidae Gammaridae	Crangonyx sp. Gammarus sp.	Shredder Shredder	4 10	5 83	6 161	1 31	241	117	316	70
Crustacea	Cumacea	Nannasticidae	Almyracuma proximoculi	Shredder	10	8	101	51	241	117	516	/
Crustacea Crustacea	Decapoda Decapoda	Palaemonidae Palaemonidae	Paleomonetes vulgaris Paleomonetes paludosus	Shredder Shredder								
Crustacea	Decapoda	Portunidae	Carcinus maenus	Shredder								
Crustacea Crustacea	Isopoda Isopoda	Asellidae Asellidae	Caecidotea communis Lirceus/Acellus sp. (communis)	Collector Shredder	34	36	0		4	0	4	E
Hydrozoa	Hydroida Coleoptera	Hydridae	Hydra sp. Brachvoarus sp	Predator Collector								ß
Insecta Insecta	Coleoptera Coleoptera	Brachyceridae Chrysomelidae	Brachycerus sp. Donacia	Shredder								
Insecta Insecta	Coleoptera Coleoptera	Coleoptera Curculionidae	Unidentified Coleoptera Unidentifed Curculionidae	Predator Shredder								
Insecta	Coleoptera	Dryopidae	Helichus sp.	Predator								
Insecta Insecta	Coleoptera Coleoptera	Elmidae Haliplidae	Stenelmis sp. Peltodytes	Scraper Shredder	8	2	20	44	5	4	8	18
Insecta Insecta	Coleoptera Coleoptera	Hydrophilidae Psephenidae	Berosus sp. Unidentified Psephenidae	Predator Predator	7	1	7		1			
Insecta	Diptera	Atrichopogon	Atrichopogon	Predator								
Insecta Insecta	Diptera Diptera	Ceratopogonidae Ceratopognidae	Probezzia Unidentified Ceratopognidae	Predator Predator				1				
Insecta	Diptera	Chironomidae	Unidenitifed Chironomidae	Collector	61 50	66 15	86 24	24 5	134 22	216 51	142 30	107
Insecta Insecta	Diptera Diptera	Diptera Empididae	Unidentified Diptera Empididae	Collector Predator	50	10	24	5	22	49	42	4
Insecta Insecta	Diptera Diptera	Empididae Simuliidae	Hemerodromia sp. Simulium sp.	Filter Feeder Filter Feeder	6	1	1		44	37		
Insecta	Diptera	Tabanidae	tabanidae	Predator						51		
Insecta Insecta	Diptera Diptera	Tachinidae Tipulidae	Ceracia Unidentified Tipulidae	Parasite Shredder	3	3	0	0	4	17	4	
Insecta	Ephemeroptera	Baetidae	Baetis sp Caenis sp.	Collector Collector				1				2
Insecta Insecta	Ephemeroptera Ephemeroptera	Caenidae Ephemerellidae	Unidentified Ephemerellidae	Collector								-
Insecta Insecta	Ephemeroptera Ephemeroptera	Heptageniidae Oligoneuridae	Stenonema sp. Isonychia sp.	Scraper Collector								
Insecta	Hemiptera	Aphididae	aphididae	Predator	1						1	
Insecta Insecta	Hemiptera Hemiptera	Gelastocoridae Hemiptera	Gelastocoris Unidentified Hemiptera	Predator Predator								1
Insecta Insecta	Heteroptera Heteroptera	Gerridae Gerridae	Rheumatobates sp. Unidentified Gerridae	Predator Predator								1
Insecta	Heteroptera	Mesoveliidae	Mesovelia sp.	Predator								
Insecta Insecta	Heteroptera Neuroptera	Veliidae Sisyridae	Microvelia Sisyira sp.	Predator Predator								
Insecta	Odonata	Calopterygidae	Calopteryx spp	Predator								
Insecta Insecta	Odonata Odonata	Coenagrionidae Coenagrionidae	Nehalennia Ischnura/Enallagma sp.	Predator Predator				50				80
Insecta Insecta	Odonata Odonata	Coenagrionidae Cordulegastridae	Argia sp. Epitheca	Predator Predator		2		3				2
Insecta	Odonata	Corduliidae	Epicordulia	Predator				5				6
Insecta Insecta	Odonata Odonata	Corduliidae Corduliidae	Somatochlora sp. Didymops sp.	Predator Predator								
Insecta	Odonata		Anisoptera (juvenile)	Predator								
Incecta Insecta	Odonata Trichoptera	Brachycentridae	zygoptera fragments Brachycentrus sp.	Prodator Filter Feeder								
Insecta Insecta	Trichoptera Trichoptera	Brachycentridae Glossosomatidae	Micrasema sp. Glossosoma	Filter Feeder Scraper								
Insecta	Trichoptera	Hydropsychidae	Macrostemum sp.	Filter Feeder	56	92	1		416	468	401	
Insecta Insecta	Trichoptera Trichoptera	Hydropsychidae Hydropsychidae	Hydropsyche sp. Parapsyche sp.	Filter Feeder Filter Feeder								
Insecta	Trichoptera	Hydroptilidae Hydroptilidae	Agraylea sp.	Parasite						1	22	2
Insecta Insecta	Trichoptera Trichoptera	Hydroptilidae	Oxyethira sp. Orthotrichia sp.	Predator Predator								
Insecta Insecta	Trichoptera Trichoptera	Leptoceridae Leptoceridae	Ceraclea sp. Mystacides sp.	Collector Collector								
Insecta	Trichoptera	Leptoceridae	Triaenodes sp.	Shredder								
Insecta Insecta	Trichoptera Trichoptera	Limnephilidae Limnephilidae	Rossiana sp. Unidentified Limnephilidae	Scraper Scraper				1				
Insecta	Trichoptera	Philopotamidae	Chimarra spp	Filter Feeder								
Insecta Insecta	Trichoptera Trichoptera	Psychomyiidae Uenoidae	Psychomyla sp. Neophylax	Collector Shredder	11			1				
Malacostraca Malacostraca		Hyalellidae Cambaridae	Hyalella azteca Orconectes limosus	Collector Shredder								
Malacostraca	Decapoda	Cambaridae	Unidentified Cambaridae	Shredder								
Maxillopoda Mollusca	Sessilia Bivalvia	Balanidae Sphaeriidae	Balanus improvisus Unidentified Sphaeriidae	Filter Feeder Scraper								
Mollusca	Gastropoda	Ancylidae	Ferrissia rivularis	Scraper								
Mollusca Mollusca	Gastropoda Gastropoda	Gastropoda Hydrobiidae	Unidentified Gastropoda Amnicola limosa/Bithynia tentaulata	Scraper Scraper	1	18	7				10	
Mollusca Mollusca	Gastropoda Gastropoda	Hydrobiidae Lymnaeidae	Pomatiopsis sp. Lymnaea columella	Scraper Scraper								
Mollusca	Gastropoda	Physidae	Physa sp.	Scraper								
Mollusca Mollusca	Gastropoda Gastropoda	Planorbidae Planorbidae	Gyraulus parvus Helisoma sp.	Scraper Scraper								
Mollusca	Gastropoda	Planorbidae	Gyraulus deflectus	Scraper								4
Mollusca Mollusca	Gastropoda Gastropoda	Planorbidae Pleuroceridae	Gyraulus circumstriatus Pleurocera sp.	Scraper Scraper								
Mollusca	Gastropoda	Valvatidae	Valvata tricarinata	Scraper								
Nemertea	Nemertea Tricladida	Nemertea Dugesiidae	Unidentified Nemertea Dugesia sp.	Predator		7						

			1		15-Ju	n-07			17-A	ug-07	
					Statio	ons			Stat	ions	
Class	Order	Family	Genus/Species	1	2	3	4	1	2	3	4
nnelida	Hirudinea	Glossiphoniidae	Glossiphonia complanata								
nnelida nnelida	Hirudinea Hirudinea	Glossiphoniidae	Placobdella sp. Hirudinia								
nnelida	Oligochaeta	Lumbriculidae	Unidentified Lumbriculidae								
nnelida nnelida	Oligochaeta Oligochaeta	Naididae Oligochaeta	Nais communis Unidentified Oligochaeta	8			36	4			
nnelida	Oligochaeta	Tubificidae	Unidentified Tubificidae	2			-				
Annelida Annelida	Oligochaeta Polychaeta	Tubificidae Ampherididae	Limnodrilus hoffmeisteri Unidentified Ampherididae								
Annelida	Polychaeta	Capitellidae	Heteromastus filiformis								
nnelida	Polychaeta Polychaeta	Spionidae Spionidae	Marenzellaria viridis Polydora sp.				1				
rachnida	Trombidiformes	Lebertiidae	Lebertia sp.		2						
Arachnoidea Bivalvia	Hydracarina Veneorida	Arrenuridae Pisidiidae	Unidentified Arrenuridae Pisidium sp.			8					
Branchiopoda	Cladocera		cladocera								
Crustacea Crustacea	Amphipoda Amphipoda	Corophiidae Crangonyctidae	Corophium sp. (juvenile) Crangonyx sp.	20		3					
Crustacea	Amphipoda	Gammaridae	Gammarus sp.	1165	11	370	45	80	117	54	
Crustacea Crustacea	Cumacea Decapoda	Nannasticidae Palaemonidae	Almyracuma proximoculi Paleomonetes vulgaris	2							
Crustacea	Decapoda	Palaemonidae	Paleomonetes paludosus								
Crustacea Crustacea	Decapoda Isopoda	Portunidae Asellidae	Carcinus maenus Caecidotea communis	2		1	3		30		
Crustacea	Isopoda	Asellidae	Lirceus/Acellus sp. (communis)	-		I	5				
Hydrozoa nsecta	Hydroida Coleoptera	Hydridae Brachyceridae	Hydra sp. Brachycerus sp.	+	T						
nsecta	Coleoptera	Chrysomelidae	Donacia								
nsecta	Coleoptera	Coleoptera Curculionidae	Unidentified Coleoptera Unidentifed Curculionidae	+ $ T$							-
nsecta nsecta	Coleoptera Coleoptera	Dryopidae	Helichus sp.						<u> </u>		
nsecta	Coleoptera Coleoptera	Elmidae Haliplidae	Stenelmis sp. Peltodytes	55	33	49	1	24	3	17	
nsecta nsecta	Coleoptera	Hydrophilidae	Peltodytes Berosus sp.	2	24	1	1				
nsecta	Coleoptera	Psephenidae	Unidentified Psephenidae								
nsecta nsecta	Diptera Diptera	Atrichopogon Ceratopogonidae	Atrichopogon Probezzia								
nsecta	Diptera	Ceratopognidae	Unidentified Ceratopognidae	400	40	40	47	450	007	04	
nsecta nsecta	Diptera Diptera	Chironomidae Diptera	Unidenitifed Chironomidae Unidentified Diptera	108 137	40 144	18 25	47	156 28	237	31 6	
nsecta	Diptera	Empididae	Empididae		89	19				1	
nsecta nsecta	Diptera Diptera	Empididae Simuliidae	Hemerodromia sp. Simulium sp.	87	9						
nsecta	Diptera	Tabanidae	tabanidae								
Insecta Insecta	Diptera Diptera	Tachinidae Tipulidae	Ceracia Unidentified Tipulidae	8							
nsecta	Ephemeroptera	Baetidae	Baetis sp								
Insecta Insecta	Ephemeroptera Ephemeroptera	Caenidae Ephemerellidae	Caenis sp. Unidentified Ephemerellidae	5			4				
Insecta	Ephemeroptera	Heptageniidae	Stenonema sp.				1				
Insecta Insecta	Ephemeroptera Hemiptera	Oligoneuridae Gelastocoridae	Isonychia sp. Gelastocoris								
Insecta	Hemiptera	Hemiptera	Unidentified Hemiptera								
Insecta Insecta	Heteroptera Heteroptera	Gerridae Gerridae	Rheumatobates sp. Unidentified Gerridae							3	
nsecta	Heteroptera	Mesoveliidae	Mesovelia sp.				4				
Insecta Insecta	Heteroptera Neuroptera	Veliidae Sisyridae	Microvelia Sisyira sp.	2			4			1	
nsecta	Odonata										
nsecta		Calopterygidae	Calopteryx spp								
	Odonata	Coenagrionidae	Nehalennia				67				1
Insecta Insecta	Odonata Odonata	Coenagrionidae Coenagrionidae Coenagrionidae	Nehalennia Ischnura/Enallagma sp. Argia sp.				67				1
nsecta nsecta	Odonata Odonata Odonata	Coenagrionidae Coenagrionidae Coenagrionidae Cordulegastridae	Nehalennia Ischnura/Enallagma sp. Argia sp. Epitheca				67				1
nsecta nsecta nsecta	Odonata Odonata	Coenagrionidae Coenagrionidae Coenagrionidae	Nehalennia Ischnura/Enallagma sp. Argia sp.				67				1
nsecta nsecta nsecta nsecta nsecta	Odonata Odonata Odonata Odonata Odonata Odonata	Coenagrionidae Coenagrionidae Coenagrionidae Cordulegastridae Corduliidae	Nehalennia Ischnura/Enallagma sp. Argia sp. Epitheca Epicordulia Somatochlora sp. Didymops sp.				67				1
nsecta nsecta nsecta nsecta	Odonata Odonata Odonata Odonata Odonata	Coenagrionidae Coenagrionidae Coenagrionidae Cordulegastridae Corduliidae Corduliidae	Nehalennia Ischnura/Enallagma sp. Argia sp. Epitheca Epicordulia Somatochlora sp.				67				1
nsecta nsecta nsecta nsecta nsecta nsecta nsecta nsecta nsecta	Odonata Odonata Odonata Odonata Odonata Odonata Odonata Odonata Trichoptera	Coenagrionidae Coenagrionidae Cordulegastridae Corduliidae Corduliidae Corduliidae Corduliidae Brachycentridae	Nehalennia Ischnura/Enalagma sp. Argia sp. Epitheca Epicordulia Somatochlora sp. Didymops sp. Anisoptera (juvenile) Zygoptera fragments Brachycentrus sp.				67				1
nsecta nsecta nsecta nsecta nsecta nsecta nsecta	Odonata Odonata Odonata Odonata Odonata Odonata Odonata Odonata	Coenagrionidae Coenagrionidae Cordulegastridae Corduliidae Corduliidae Corduliidae	Nehalennia Ischnura/Enallagma sp. Argia sp. Epitheca Epicordulia Somatochlora sp. Didymops sp. Anisoptera (juvenile) zygoptera fragments				67				1
nsecta nsecta nsecta nsecta nsecta nsecta nsecta nsecta nsecta nsecta nsecta nsecta	Odonata Odonata Odonata Odonata Odonata Odonata Odonata Odonata Trichoptera Trichoptera Trichoptera Trichoptera	Coenagrionidae Coenagrionidae Corduligastridae Corduliidae Corduliidae Corduliidae Brachycentridae Brachycentridae Brachycentridae Hydropsychidae	Nehalennia Ischura/Enalagma sp. Argia sp. Epitheca Epicordulia Somatochlora sp. Didymops sp. Anisoptera (juvenile) Zygoptera fragments Brachycentrus sp. Micrasema sp. Glossosoma Macrostemum sp.	1248	47		67	76	740	87	1
nsecta nsecta nsecta nsecta nsecta nsecta nsecta nsecta nsecta nsecta nsecta	Odonata Odonata Odonata Odonata Odonata Odonata Odonata Odonata Trichoptera Trichoptera	Coenagrionidae Coenagrionidae Cordulegastridae Corduliidae Corduliidae Corduliidae Corduliidae Brachycentridae Brachycentridae Glossosomatidae	Nehalernia Ischnura/Enallagma sp. Argia sp. Epitheca Epicordulia Somatochlora sp. Didymops sp. Anisoptera (juvenile) zygoptera fragments Brachycentrus sp. Micrasema sp. Glossosoma	1248	47		67	76	740	87	1
nsecta nsecta nsecta nsecta nsecta nsecta nsecta nsecta nsecta nsecta nsecta nsecta nsecta nsecta nsecta nsecta	Odonata Odonata Odonata Odonata Odonata Odonata Odonata Odonata Odonata Trichoptera Trichoptera Trichoptera Trichoptera Trichoptera Trichoptera Trichoptera	Coenagrionidae Coenagrionidae Coenagrionidae Cordulidae Cordulidae Cordulidae Cordulidae Brachycentridae Brachycentridae Brachycentridae Hydropsychidae Hydropsychidae	Nehalennia Ischnura/Enallagma sp. Argia sp. Epitheca Epitordulia Somatochlora sp. Didymops sp. Anisoptera (juvenile) zygoptera fragments Brachycentrus sp. Micrasema sp. Glossosoma Macrostemum sp. Hydropsyche sp. Parapsyche sp. Agraylea sp.	1248	47		67	76		87	1
nsecta nsecta nsecta nsecta nsecta nsecta nsecta nsecta nsecta nsecta nsecta nsecta nsecta nsecta nsecta nsecta nsecta nsecta	Odonata Odonata Odonata Odonata Odonata Odonata Odonata Odonata Trichoptera Trichoptera Trichoptera Trichoptera Trichoptera Trichoptera	Coenagrionidae Coenagrionidae Corduligastridae Cordulidae Corduliidae Corduliidae Corduliidae Brachycentridae Brachycentridae Brachycentridae Hydropsychidae	Nehalennia Ischura/Enalagma sp. Argia sp. Epitheca Epicordulia Somatochlora sp. Didwnog sp. Anisoptera (juvenile) Zygoptera fragments Brachycentrus sp. Micrasema sp. Glossosoma Macrostemum sp. Hydropsyche sp. Parapsyche sp.		47		67	76		87	1
nsecta insecta insecta nsecta insecta insecta nsecta nsecta in	Odonata Odonata Odonata Odonata Odonata Odonata Odonata Odonata Odonata Odonata Odonata Odonata Trichoptera Trichoptera Trichoptera Trichoptera Trichoptera Trichoptera Trichoptera Trichoptera Trichoptera Trichoptera	Coenagrionidae Coenagrionidae Coenduegastridae Cordulidae Cordulidae Cordulidae Cordulidae Brachycentridae Brachycentridae Brachycentridae Brachycentridae Hydropsychidae Hydropsychidae Hydropsychidae Hydropsychidae Hydropsychidae	Nehalernia Schura/Enallagma sp. Epitheca Epicordulia Somatochlora sp. Didymops sp. Anisoptera (juvenile) zygoptera fragments Brachycentrus sp. Micrasema sp. Glossosoma Macrostemum sp. Hydropsyche sp. Parapsyche sp. Oxyethira sp. Oxyethira sp. Oxyethira sp.		47		67	76		87	
nsecta nsecta	Odonata Odonata Odonata Odonata Odonata Odonata Odonata Odonata Odonata Trichoptera Trichoptera Trichoptera Trichoptera Trichoptera Trichoptera Trichoptera Trichoptera Trichoptera Trichoptera Trichoptera Trichoptera	Coenagrionidae Coenagrionidae Cordugastridae Cordulidae Cordulidae Cordulidae Cordulidae Brachycentridae Brachycentridae Brachycentridae Brachycentridae Hydropsychidae Hydropsychidae Hydropsychidae Hydropsychidae Hydropsychidae Hydropsychidae	Nehalennia Ischura/Enalagma sp. Argia sp. Epitheca Epicordulia Somatochlora sp. Oldymogs sp. Anisoptera (juvenile) Zygoptera fragments Brachycentrus sp. Micrasema sp. Glossosoma Macrostemum sp. Hydropsyche sp. Parapsyche sp. Agraytea sp. Orthotrichia sp. Orthotrichia sp. Ceraclea sp.		47		67	76		87	
nsecta nsecta	Odonata Odonata Odonata Odonata Odonata Odonata Odonata Odonata Odonata Odonata Odonata Odonata Trichoptera Trichoptera Trichoptera Trichoptera Trichoptera Trichoptera Trichoptera Trichoptera Trichoptera Trichoptera Trichoptera Trichoptera Trichoptera Trichoptera Trichoptera Trichoptera	Coenagrionidae Coenagrionidae Coenagrionidae Cordulidae Cordulidae Cordulidae Cordulidae Cordulidae Brachycentridae Brachycentridae Brachycentridae Brachycentridae Hydropsychidae Hydropsychidae Hydropsychidae Hydropsychidae Lydropsychidae Leptoceridae Leptoceridae	Nehalennia Ischnura/Enallagma sp. Argia sp. Epitheca Epicordulia Somatochlora sp. Didymoge sp. Anisoptera (iuvenile) zygoptera fragments Brachvcentrus sp. Micrasema sp. Glossosoma Macrostemum sp. Hydropsyche sp. Parapsyche sp. Agraylea sp. Orthotichia sp. Certaclea sp. Mystacides sp. Triaenodes sp.		47		67	76		87	
nsecta nsecta	Odonata Trichoptera Trichoptera Trichoptera Trichoptera Trichoptera Trichoptera Trichoptera Trichoptera Trichoptera	Coenagrionidae Coenagrionidae Coenagrionidae Corduilidae Corduilidae Corduilidae Corduilidae Brachycentridae Brachycentridae Brachycentridae Brachycentridae Hydropsychidae	Nehalennia Ischura/Enalagma sp. Argia sp. Epitheca Epicordulia Somatochlora sp. Didymops sp. Anisoptera (juvenile) Zygoptera fragments Brachycentrus sp. Micrasema sp. Glossosoma Macrostemum sp. Hydropsyche sp. Parapsyche sp. Agraylea sp. Oxyethira sp. Orthotrichi sp. Ceraclea sp. Mistaides sp. Triaenodes sp. Rossiana sp.		47		67	76		87	
nsecta nsecta	Odonata Trichoptera Trichoptera Trichoptera Trichoptera Trichoptera Trichoptera Trichoptera Trichoptera Trichoptera Trichoptera Trichoptera Trichoptera Trichoptera Trichoptera	Coenagrionidae Coenagrionidae Coenagrionidae Corduilidae Corduilidae Corduilidae Corduilidae Corduilidae Brachycentridae Brachycentridae Brachycentridae Brachycentridae Hydropsychidae Hydropsychidae Hydropsychidae Hydropsychidae Hydropsychidae Hydropsychidae Hydropsychidae Leptoceridae Leptoceridae Leptoceridae Leptoceridae Leptoceridae Leptoceridae Leptoceridae Leptoceridae Leptoceridae Leptoceridae Leptoceridae	Nehalennia Ischura/Enalagma sp. Argia sp. Epitheca Epicordulia Somatochlora sp. Oldymogs sp. Anisoptera (juvenile) Zygoptera fragments Brachycentrus sp. Micrasema sp. Glossosoma Macrostemum sp. Hydropsyche sp. Parapsyche sp. Agraytea sp. Orthotrichia sp. Orthotrichia sp. Orthotricha sp. Ceraclea sp. Mystacides sp. Triaenodes sp. Rossiana sp. Unidentified Limnephilidae Chimarra spp	13			67	76		87	
nsecta nsecta	Odonata Odonata Odonata Odonata Odonata Odonata Odonata Odonata Odonata Odonata Odonata Odonata Odonata Odonata Odonata Odonata Odonata Trichoptera Trichoptera Trichoptera Trichoptera Trichoptera Trichoptera Trichoptera Trichoptera Trichoptera Trichoptera Trichoptera Trichoptera Trichoptera Trichoptera Trichoptera Trichoptera Trichoptera Trichoptera Trichoptera	Coenagrionidae Coenagrionidae Coenagrionidae Cordulidae Cordulidae Cordulidae Cordulidae Cordulidae Brachycentridae Brachycentridae Brachycentridae Brachycentridae Brachycentridae Hydropsychidae Hydropsychidae Hydropsychidae Hydropsychidae Hydropsychidae Hydropsychidae Hydropsychidae Hydropsychidae Hydropsychidae Hydropsychidae Hydropsychidae Hydropsychidae Hydropsychidae Hydropsychidae Hydropsychidae Hydropsychidae Hydropsychidae Hydropsychidae	Nehalennia Ischnura/Enallagma sp. Argia sp. Epitheca Epicordulia Somatochlora sp. Didymops sp. Anisoptera (ruxenile) zygoptera fragments Brachycentrus sp. Micrasema sp. Glossosoma Macrostemum sp. Hydropsyche sp. Parapsyche sp. Agraylea sp. Orthotichia sp. Ochtotichia sp. Ceraclea sp. Mystacides sp. Triaenodes sp. Rossiana sp. Unidentified Limnephilidae Chimarra spp		47	3	1	76		87	
nsecta Alacostraca Alalacostraca	Odonata Odonata Odonata Odonata Odonata Odonata Odonata Odonata Odonata Odonata Odonata Odonata Odonata Odonata Odonata Odonata Trichoptera	Coenagrionidae Coenagrionidae Corduilegastridae Corduilegastridae Corduilegastridae Corduilidae Corduilidae Corduilidae Brachycentridae Brachycentridae Brachycentridae Brachycentridae Glossosomatidae Hydropsychidae Hydropsychidae Hydropsychidae Hydropsychidae Leptoceridae Leptoceridae Leptoceridae Leptoceridae Leptoceridae Phyloptamidae Phyloptamidae Phyloptamidae Phyloptamidae Hydroptilidae	Nehalernia Ischnura/Enallagma sp. Epitheca Epicordulia Somatochlora sp. Didymops sp. Didymops sp. Didymops sp. Micrasema sp. Macrostemum sp. Hydropsyche sp. Parapsyche sp. Parapsyche sp. Mystacides sp. Crithotichia sp. Ceraclea sp. Mystacides sp. Triaenodes sp. Rossiana sp. Unidentified Limnephildae Chimarra spp Psychomyla sp. Neophylax Hyalella azteca	13		3	67 67 1 23	76		87	
secta secta	Odonata Odonata Odonata Odonata Odonata Odonata Odonata Odonata Odonata Odonata Odonata Odonata Trichoptera	Coenagrionidae Coenagrionidae Coenagrionidae Cordulidae Cordulidae Cordulidae Cordulidae Cordulidae Brachycentridae Brachycentridae Brachycentridae Brachycentridae Brachycentridae Hydropsychidae Hydropsychidae Hydropsychidae Hydropsilidae Leptoceridae	Nehalennia Ischnura/Enallagma sp. Argia sp. Epitheca Epitordulia Somatochlora sp. Didymops sp. Anisoptera (rayments) Bradrycentrus sp. Micrasema sp. Glossosoma Macrostemum sp. Hydropsyche sp. Parapsyche sp. Agraylea sp. Orthotichia sp. Cerraclea sp. Mystacides sp. Triaenodes sp. Triaenodes sp. Triaenodes sp. Rossiana sp. Unidentified Limmephilidae Chimarra sp. Psychomyia sp. Nyspaticity sp. Orthotified Cambaridae	13		3	1	76		87	
nsecta ansecta ansecta nsecta adacostrace adaca atalacostrace adaca ada	Odonata Odonata Odonata Odonata Odonata Odonata Odonata Odonata Odonata Odonata Odonata Odonata Odonata Odonata Trichoptera	Coenagrionidae Coenagrionidae Coenagrionidae Cordulidae Cordulidae Cordulidae Cordulidae Brachycentridae Brachycentridae Brachycentridae Brachycentridae Brachycentridae Brachycentridae Hydropsychidae Hydropsychidae Hydropsychidae Hydropsychidae Hydropsychidae Hydropsychidae Hydropsychidae Hydropsychidae Hydropsychidae Hydropsychidae Hydropsychidae Hydrophildae Hydrophildae Leptoceridae Leptoceridae Limnephildae Philopotamidae Psychomyidae Cambaridae Cambaridae	Nehalennia Ischnura/Enallagma sp. Argia sp. Epitheca Epitheca Epicordulia Somatochlora sp. Didymops sp. Anisoptera (juvenile) zygoptera fragments Brachycentrus sp. Micrasema sp. Glossosoma Macrostemum sp. Hydropsyche sp. Parapsyche sp. Parapsyche sp. Agraylea sp. Orthotichia sp. Orthotichia sp. Ceraclea sp. Mystacides sp. Triaenodes sp. Rossiana sp. Unidentified Limnephilidae Chimarra spp Paychomyia sp. Neophylax Hyalella azteca Urronecles limosus Unidentified Cambaridae Balanus improvisus Unidentified Sphaeriidae	13		3	1	76			
nsecta ns	Odonata Odonata Odonata Odonata Odonata Odonata Odonata Odonata Odonata Odonata Odonata Odonata Odonata Odonata Odonata Trichoptera	Coenagrionidae Coenagrionidae Coenagrionidae Cordulidae Cordulidae Cordulidae Cordulidae Cordulidae Brachycentridae Brachycentridae Brachycentridae Brachycentridae Brachycentridae Hydropsychidae Hydropsychidae Hydropsychidae Hydropsychidae Hydropsychidae Hydropsychidae Hydropsychidae Hydropsychidae Hydropsychidae Hydropsychidae Hydropsychidae Hydropsilidae Leptoceridae Leptoceridae Leptoceridae Leptoceridae Leptoceridae Leptoceridae Leptoceridae Leptoceridae Leptoceridae Leptoceridae Balanidae Balanidae Balanidae Balanidae	Nehalennia Ischnura/Enalagma sp. Argia sp. Epitheca Epicordulia Somatochlora sp. Didymogs sp. Anisoptera (juvenile) Zygoptera fragments Brachycentrus sp. Micrasema sp. Glossosoma Macrostemum sp. Hydropsyche sp. Parapsyche sp. Parapsyche sp. Agraylea sp. Orthotichia sp. Ceraclea sp. Mystacides sp. Triaenodes sp. Trossiana sp. Unidentified Limnephilidae Chimarra sp. Psychomyia sp. Neophylax Hyalella azteca Orconectes limosus Unidentified Cambaridae Balanus improvisus	13		3	1	76			
nsecta na nsecta na nsecta na nsecta na nsecta na nsecta nsecta na na nsecta na nsecta na nsecta na na na nsecta na na na na na na na na na na na na na	Odonata Odonata Odonata Odonata Odonata Odonata Odonata Odonata Trichoptera	Coenagrionidae Coenagrionidae Cordugastridae Cordulidae Cordulidae Cordulidae Cordulidae Cordulidae Brachycentridae Brachycentridae Brachycentridae Brachycentridae Brachycentridae Hydropsychidae Hydropsychidae Hydropsychidae Hydropsychidae Hydropsilidae Leptoceridae Leptoceridae Leptoceridae Leptoceridae Leptoceridae Leptoceridae Leptoceridae Leptoceridae Leptoceridae Leptoceridae Leptoceridae Cambaridae Cambaridae Balanidae Balanidae Sphaeridae Ancylidae	Nehalennia Ischnura/Enalagma sp. Argia sp. Epitheca Epitordulia Somatochlora sp. Didymops sp. Anisoptera (ruyvenile) zygoptera fragments Brachycentrus sp. Micrasema sp. Glossosoma Macrostemum sp. Hydropsyche sp. Parapsyche sp. Parapsyche sp. Agraylea sp. Orthotichia sp. Ceraclea sp. Mystacides sp. Triaenodes sp. Mystacides sp. Triaenodes sp. Mystacides sp. Unidentified Limnephilidae Chimarra sp. Neophylax Hydalia azleca Orconectes limosus Unidentified Cambaridae Balanus improvisus Unidentified Cambaridae Balanus improvisus Unidentified Sphaeriidae Ferrisaia rivularis Unidentified Sphaeriidae	13		3	1	76			
Iseda Isecta Ise	Odonata Odonata Odonata Odonata Odonata Odonata Odonata Odonata Odonata Odonata Odonata Odonata Odonata Odonata Odonata Trichoptera Choptera Trichoptera Trichoptera Sessilia Bivalvia Gastropoda Gastropoda	Coenagrionidae Coenagrionidae Corduilegastridae Corduilegastridae Corduilegastridae Corduilidae Corduilidae Brachycentridae Brachycentridae Brachycentridae Brachycentridae Glossosomatidae Hydropsychidae Hydropsychidae Hydropsychidae Hydropsychidae Leptoceridae Leptoceridae Leptoceridae Leptoceridae Leptoceridae Leptoceridae Phydroptilidae Hydroptilidae Hydroptilidae Cambaridae Braychomyidae Denotae Phydroptilidae Sphaeriidae Ancylidae Sphaeriidae Ancylidae Sphaeriidae	Nehalennia Ischnura/Enallagma sp. Epitheca Epitheca Epitheca Epicordulia Somatochlora sp. Didymops sp. Anisoptera (juvenile) Zygoptera fragments Brachycentrus sp. Micrasema sp. Glossosoma Macrostemum sp. Hydropsyche sp. Parapsyche sp. Parapsyche sp. Parapsyche sp. Othotrichia sp. Othotrichia sp. Othotrichia sp. Othotrichia sp. Othotrichia sp. Othotrichia sp. Othotrichia sp. Othotrichia sp. Craclea sp. Mystacides sp. Notarides sp. Rossiana sp. Unidentified Limnephildae Chimara spp Psychomyla sp. Neophylax Hyalella azteca Oriconectes limosus Unidentified Sphaeriidae Eerissia rivularis Unidentified Sphaeriidae Eerissia rivularis	38	67	3	1				
Isecta Is	Odonata Odonata Odonata Odonata Odonata Odonata Odonata Odonata Trichoptera	Coenagrionidae Coenagrionidae Cordugastridae Cordulidae Cordulidae Cordulidae Cordulidae Cordulidae Brachycentridae Brachycentridae Brachycentridae Brachycentridae Brachycentridae Hydropsychidae Hydropsychidae Hydropsychidae Hydropsychidae Hydropsilidae Leptoceridae Leptoceridae Leptoceridae Leptoceridae Leptoceridae Leptoceridae Leptoceridae Leptoceridae Leptoceridae Leptoceridae Leptoceridae Cambaridae Cambaridae Balanidae Balanidae Sphaeridae Ancylidae	Nehalennia Ischnura/Enalagma sp. Argia sp. Epitheca Epitordulia Somatochlora sp. Didymops sp. Anisoptera (ruyvenile) zygoptera fragments Brachycentrus sp. Micrasema sp. Glossosoma Macrostemum sp. Hydropsyche sp. Parapsyche sp. Parapsyche sp. Agraylea sp. Orthotichia sp. Ceraclea sp. Mystacides sp. Triaenodes sp. Mystacides sp. Triaenodes sp. Mystacides sp. Unidentified Limnephilidae Chimarra sp. Neophylax Hydalia azleca Orconectes limosus Unidentified Cambaridae Balanus improvisus Unidentified Cambaridae Balanus improvisus Unidentified Sphaeriidae Ferrisaia rivularis Unidentified Sphaeriidae	38	67	3	1				
Isecta Is	Odonata Odonata Odonata Odonata Odonata Odonata Odonata Odonata Odonata Odonata Odonata Odonata Odonata Odonata Odonata Odonata Trichoptera Castropoda Gastropoda Gastropoda Gastropoda	Coenagrionidae Coenagrionidae Coenagrionidae Cordulidae Cordulidae Cordulidae Cordulidae Brachycentridae Brachycentridae Brachycentridae Brachycentridae Brachycentridae Brachycentridae Brachycentridae Hydropsychidae Hydropsychidae Hydropsychidae Hydropsychidae Hydropsychidae Hydropsychidae Hydropsychidae Hydropsychidae Hydropsychidae Hydropsychidae Hydropsychidae Hydropsychidae Leptoceridae Leptoceridae Leptoceridae Leptoceridae Leptoceridae Leptoceridae Leptoceridae Balanidae Sphaeridae Sastenopda Hydrobidae Lymnaeidae Phydropidae Phydropidae Balanidae Sphaeridae Lymnaeidae Lymnaeidae Phydrobidae Lymnaeidae Phydrobidae	Nehalennia Ischnura/Enallagma sp. Argia sp. Epitheca Epitheca Epicordulia Somatochlora sp. Didymogs sp. Anisoptera (juvenile) Zygoptera fragments Brachycentrus sp. Micrasema sp. Glossosoma Macrostemum sp. Hydropsyche sp. Parapsyche sp. Parapsyche sp. Agraylea sp. Orthotichia sp. Certaclea sp. Mystacides sp. Triaenodes sp. Rossiana sp. Unidentified Limnephilidae Chimarra sp. Psychomyia sp. Neophylax Hyalella azteca Balanus improvisus Unidentified Cambaridae Balanus improvisus Unidentified Cambaridae Balanus improvisus Unidentified Castropoda Amicola limosa/Bithynia tentaulata Pomatiopsis sp. Lymnaea columella	38	67		1 23 23 1 3	8			
nsecta nolusca nolusca nolusca nolusca nolusca nolusca nolusca nolusca nolusca	Odonata Odonata Odonata Odonata Odonata Odonata Odonata Odonata Odonata Odonata Odonata Odonata Odonata Trichoptera Choptera Trichoptera Trichoptera Trichoptera Choptera Trichoptera Trichoptera Trichoptera Trichoptera Trichoptera Choptera Trichoptera Trichoptera Choptera Trichoptera Choptera Trichoptera Choptera Trichoptera Choptera Trichoptera Choptera Trichoptera Choptera Trichoptera Trichoptera Choptera Trichoptera Trichoptera Choptera Trichoptera Choptera Choptera Choptera Choptera Choptera Choptera Choptera Trichoptera Chop	Coenagrionidae Coenagrionidae Cordugastridae Cordulidae Cordulidae Cordulidae Cordulidae Cordulidae Brachycentridae Brachycentridae Brachycentridae Brachycentridae Glossosomatidae Hydropsychidae Hydropsychidae Hydropsychidae Hydropsychidae Hydropsychidae Hydropsychidae Hydropsilidae Leptoceridae Leptoceridae Leptoceridae Leptoceridae Leptoceridae Leptoceridae Leptoceridae Balanidae Sphaeridae Sphaeridae Sphaeridae Ancylidae Hydropolidae Hydropolidae Hydropilidae Sphaeridae Sphaeridae Phydrobidae Hydropildae Phydrobidae Phydrobidae Phydrobidae Phydrobidae Phydrobidae Phydrobidae Phydrobidae Phydrobidae Phydrobidae Phydrobidae Phydrobidae Phanotidae Phanotidae Phanotidae Phanotidae	Nehalennia Ischnura/Enalagma sp. Argia sp. Epitheca Epitordulia Somatochlora sp. Didymops sp. Anisoptera (rayments) Erachycentrus sp. Micrasema sp. Glossosoma Macrostemum sp. Hydropsyche sp. Parapsyche sp. Parapsyche sp. Agraylea sp. Orthotichia sp. Corthotichia sp. Ceraclea sp. Mystacides sp. Triaenodes sp. Mystacides sp. Triaenodes sp. Unidentified Limnephildae Chimara sp. Neophylax Hyatela azteca Orconectes limosus Unidentified Cambaridae Balanus improvisus Unidentified Cambaridae Balanus improvisus Unidentified Cambaridae Balanus improvisus Unidentified Sphaeriidae Ferrissia rivularis Unidentified Sphaeriidae Ferrissia rivularis Unidentified Sphaeriidae Ferrissia rivularis Unidentified Sphaeriidae Ferrissia rivularis Unidentified Sphaeriidae Ferrissia sp.	38	67	33	1 23 23 1 3 32	8			
nsecta dalucostraca dalucostraca dalusca dal	Odonata Odonata Odonata Odonata Odonata Odonata Odonata Odonata Trichoptera Sessilia Bisvalvia Gastropoda Gastropoda Gastropoda Gastropoda Gastropoda	Coenagrionidae Coenagrionidae Coenagrionidae Cordulidae Cordulidae Cordulidae Cordulidae Cordulidae Brachycentridae Brachycentridae Brachycentridae Brachycentridae Brachycentridae Brachycentridae Hydropsychidae Balanidae Sphaeridae Gastropoda Hydrobidae Planorbidae Planorbidae Planorbidae Planorbidae	Nehalennia Ischnura/Enalagma sp. Argia sp. Epitheca Epitordulia Somatochlora sp. Didymops sp. Anisoptera (ruyvenile) zygoptera fragments Bradvycentrus sp. Micrasema sp. Glossosoma Macrostemum sp. Hydropsyche sp. Parapsyche sp. Parapsyche sp. Parapsyche sp. Parapsyche sp. Agraylea sp. Orthotrichia sp. Cerraclea sp. Mystacides sp. Triaenodes sp. Triaenodes sp. Triaenodes sp. Rossiana sp. Unidentified Sphaeriidae Hydella azteca Orconectes imosus Unidentified Cambaridae Balanus improvisus Unidentified Sphaeriidae Earsia rivularis Unidentified Sphaeriidae Ferrisia rivularis Unidentified Sustropoda Amnicola imosa/Bithynia tentaulata Pomatopsis sp. Lymaea columella Physa sp. Gyraulus deflectus Gyraulus deflectus Gyraulus deflectus	38	67		1 23 23 1 3 32	8			
Iseda Isecta Ise	Odonata Odonata Odonata Odonata Odonata Odonata Odonata Odonata Odonata Odonata Odonata Odonata Odonata Odonata Odonata Trichoptera Sessilia Bivalvia Gastropoda Gastropoda Gastropoda Gastropoda	Coenagrionidae Coenagrionidae Coenagrionidae Corduliegastridae Cordulidae Cordulidae Cordulidae Cordulidae Brachycentridae Brachycentridae Brachycentridae Brachycentridae Brachycentridae Glossosomatidae Hydropsychidae Hydropsychidae Hydropsychidae Hydropsychidae Hydropsychidae Hydropsychidae Hydropsychidae Hydropsychidae Hydropsychidae Hydropsychidae Hydropsychidae Hydropsychidae Brachycentridae Philopotamidae Psychomylidae Delocidae Hydropsidae Sphaeridae Sphaeridae Sphaeridae Sphaeridae Ancyldae Cambaridae Sphaeridae Hydrobidae Phydrobidae Phydrobidae Planorbidae Planorbidae Planorbidae	Nehalennia Ischnura/Enallagma sp. Argia sp. Epitheca Epitheca Epicordulia Somatochlora sp. Didymops sp. Anisoptera (juvenile) zygoptera fragments Brachycentrus sp. Micrasema sp. Giossosoma Macrostemum sp. Hydropsyche sp. Parapsyche sp. Parapsyche sp. Parapsyche sp. Agraydea sp. Orthotrichia sp. Orthotrichia sp. Orthotrichia sp. Cortactes sp. Mystacides sp. Triaenodes sp. Rossiana sp. Unidentified Limmephildae Chimarra spp Psychomyla sp. Orconectes limosus Unidentified Sphaeriidae Fernisal rivularis Unidentified Satropoda Amicota limosa/Bithynia tentaulata Amicota difficulta sp.	38	67		1 23 23 1 3 32	8			